

SCORE BY QUARTERS

Team	1st	2nd	3rd	4th	Total
Southern Miss.	3	3	8	7	21
ULM	7	7	3	21	38

SCORING SUMMARY

Qtr	Time	Scoring Play	V-H
1st	03:08	USM - #41 C.Gibbs 22 yd FG, 11-59, 05:35	3-0
1st	00:00	ULM - #22 A.Hardy 34 yd rush (#99 M.Larson kick), 6-75, 03:08	3-7
2nd	13:19	ULM - #4 J.Jones 36 yd pass from #10 A.Armenta (#99 M.Larson kick), 3-43, 00:55	3-14
2nd	00:02	USM - #41 C.Gibbs 37 yd FG, 7-80, 01:39	6-14
3rd	08:50	ULM - #99 M.Larson 47 yd FG, 7-43, 04:05	6-17
3rd	02:08	USM - #16 B.Myers 69 yd blocked field goal return (#1 T.Mims pass from #3 E.Crawford), 03:51	14-17
4th	14:09	ULM - #88 J.Nixon 6 yd pass from #10 A.Armenta (#99 M.Larson kick), 6-75, 02:58	14-24
4th	09:04	ULM - #10 A.Armenta 4 yd rush (#99 M.Larson kick), 6-49, 03:28	14-31
4th	02:43	ULM - #22 A.Hardy 31 yd rush (#43 L.Stagg kick), 2-34, 00:55	14-38
4th	00:22	USM - #5 K.Clay 1 yd rush (#41 C.Gibbs kick), 9-78, 02:16	21-38

TIME DETAILS

Kickoff time: 04:02 PM End of Game: 07:23 PM Total elapsed: 03:21

OFFICIALS

Referee: Scott Broadway Umpire: Vaughn Cowan Linesman: Marty Adams Line judge: Jonathan Eubanks Back judge: Michael Meenen Field judge: Grant Jackson Side judge: Carl Brinkley Center judge: Anthony Hayes Replay Official: Chris Rape

WEATHER

Weather: Sunny 89 F Wind: South 6 mph





FULL GAME

SOUTHERN MISS.

RUSHING	No.	Gain	Loss	Net	TD	Lg	Avg
Ethan Crawford	17	81	11	70	0	11	4.1
Kenyon Clay	8	48	1	47	1	13	5.9
Rodrigues Clark	10	51	5	46	0	22	4.6
Jalen Washington	3	19	0	19	0	10	6.3
Totals:	38	199	17	182	1	22	4.8

PASSING	C-A-I	Yds	TD	Long	Sack
Ethan Crawford	9-26-1	165	0	47	2
Totals:	9-26-1	165	0	47	2

RECEIVING	TAR	No.	Yards	YAC	TD	Long
Larry Simmons	6	2	46	12	0	35
Reed Jesiolowski	2	2	18	9	0	14
Dannis Jackson	3	1	47	9	0	47
Justyn Reid	4	1	20	10	0	20
Kenyon Clay	2	1	16	21	0	16
Tiaquelin Mims	5	1	11	2	0	11
Rodrigues Clark	1	1	7	3	0	7
J.J. Butler	1	0	0	0	0	0
Davis Dalton	2	0	0	0	0	0
Totals:	26	9	165	66	0	47

PUNTING			No.	Yds	Avg	Lo	ng	In20) ТВ
Bryce Lofton			6	245	40.8	5	4	2	1
	Tot	als:	6	245	40.8	5	4	2	1
RETURNS		Pun	t	1	Kicko	f		Inter	cept
	No	Yds	s Lg	No	Yds	Lg	No	Yd	ls Lg
Tiaquelin Mims	1	0	0	0	0	0	0	C	0
JQ Gray	0	0	0	3	47	21	0	C	0
Totals:	1	0	0	3	47	21	0	0	0
FIELD GOALS			Qtr	Т	ime	Di	st	R	esult
Connor Gibbs			1st	0	3:08	2	2	G	OOD
Connor Gibbs			2nd	0	0:02	3	7	G	OOD
KICKOFFS			No.	Ya	rds	Avg	J	тв	OB
Luke Stewart			4	2	22	55.5	5	1	1
ALL-PURPOSE			Rush	Rc	v K	R P	R	IR	Total
Ethan Crawford			70	0	0	()	0	70
Kenyon Clay			47	16	6 0	()	0	63
Rodrigues Clark			46	7	0	()	0	53
Dannis Jackson			0	47	' 0	()	0	47

FUMBLES

Southern Miss. - Kenyon Clay 1-1 ULM - Davon Wells 1-0

Date: Oct 12, 2024 Site: Monroe, Louisiana Stadium: Malone Stadium Attendance: 22645

ULM

RUSHING			No.	Ga	ain	Loss	Ne	et	TD) Lạ	g	Avg
Ahmad Hardy			15	1:	21	0	12	21	2	34	4	8.1
Aidan Armenta			7	5	52	0	52	2	1	43	3	7.4
James Jones			10	4	12	3	39	9	0	1	1	3.9
Hunter Herring			3	2	24	0	24	4	0	22	2	8.0
Taven Curry			3	1	8	0	18	В	0	7	'	6.0
Chris Smith			1		4	0	4	ŀ	0	4		4.0
Davon Wells			1		1	0	1		0	1		1.0
TEAM			2		0	13	-1	3	0	0)	-6.5
	Tota	ls:	42	2	62	16	24	6	3	4	3	5.9
PASSING			C	-A-	·I	Yds	Т	כ	Lo	ong	S	ack
Aidan Armenta			10-	-17	'-0	188	2	2	5	53		0
Hunter Herring			2-	-2-(0	-2	0)		0		0
	Tot	als:	12-	-19	-0	186	2	2	5	53		0
RECEIVING			TA	R	No.	Yard	ls	YA	C	TD	L	.ong
Jake Godfrey			3		3	48		1(C	0		32
Ahmad Hardy			2		2	53		54	4	0		53
Davon Wells			2		2	32		16	6	0		16
James Jones			2		1	36		4	1	1		36
Artis Cole			1		1	9		4		0		9
Julian Nixon			1		1	6		0	1	1		6
Rylan Green			1		1	3		4		0		3
Nate Sullivan Jr.			2		1	-1		0		0		0
Javon Campbell			1		0	0		0		0		0
Tyler Griffin			3		0	0		0	1	0		0
Amir McGruder			1		0	0		0		0		0
	Tot	als:	19		12	186		12	9	2		53
PUNTING			No.		Yds	Avg	L	.or	ıg	In2	0	тв
Makenzie Ryan			5		230	46.0)	59)	1		2
	Tot	als:	5		230	46.0)	59)	1		2
RETURNS		Pu	-			Kicko	ff			Inter	ce	pt
	No	Yd	s L	g	No	Yds	L	g	No	Yc	ls	Lg
Davon Wells	1	4	4	ŀ	0	0	C)	0	0)	0
Wydett Williams Jr.	0	0	0)	0	0	C)	1	1	1	11
Totals:	1	4	4	ŀ	0	0	0)	1	1	1	11
FIELD GOALS			Qt	r	Ti	me	Dis	st		Res	sul	t
Max Larson			Зrc	k	08	:50	47	'		GO	O	C
Max Larson			3rc	k	02	:08	41		E	BLOC	CK	ED
KICKOFFS			No		Ya	ards	-	vg		тв		OB
Max Larson			7		4	138		2.6		3		1
ALL-PURPOSE			Rus	sh	R	cv K	R	PF	2	IR	-	otal
Ahmad Hardy			12	21	5	3 ()	0		0		174
James Jones			39			6 0)	0		0		75
Aidan Armenta			52					0		0		52
Jake Godfrey			0)	4	8 0)	0		0		48





Rushing97Passing67Penalty33NET YARDS RUSHING182246Rushing Attempts3842Average Per Rush4.85.9Rushing Touchdowns13Yards Gained Rushing199262Yards Lost Rushing Maint1716	FULL GAME	USM	ULM
Passing67Ponely33NET YARDS RUSHING182246Rushing Attempte3842Average Per Rush3842Yards Ganed Rushing13Yards Ganed Rushing199282Yards Ganed Rushing1716NET YARDS PASSING165186Completions-Attempts-Inti928-1121-19.0Average Per Kampts-Inti928-1121-19.0Average Per Kampts-Inti928-1121-19.0Average Per Kampts6461Average Per Kampts6461Average Per Kampts6461Average Per Kampts6461Average Can Per Nay6462Passing Touchdowne02Passing Touchdowne11-12.0Passing Touchdowne6461Average Can Per Nay64-255.230Average Can Per Nay64-265.230Average Varia Per Per Nat36.840Inside 2021So' Yards12Particatch Per Nat36.840Net Yards Per Per Nat36.840Inside 2021So' Yards12Particatch Per Kickoff36.841.6Net Yards Per Kickoff36.841.6Net Yards Per Kickoff36.941.6Average Per Net Number-Yards-TD0.0-04.0Miccellaneus Yards69.00Part Touchab	FIRST DOWNS	18	17
Passing67Pondity33NET YARDS RUSHING182246Rushing Attempts3842Average Per Rush485.9Rushing Touchdowns13Yards Gand Rushing199282Yards Gand Rushing1716NET YARDS PSSING165186Completions-Attempts-Int8.86-112-19.0Average Per Kampts-Int8.87483Average Per Kampts6461Average Cain Per Nay6462PUNTS-VARDS62455230Average Varis Per Punt36.840Inside 2012Partist: Number-Lost12Punts-VARDS65.562.6Nay Marks Per Punt36.841.6So' Yards12Part Catch Per Kickoff35.962.6Net Wards Per Kickoff36.91Part Catch Per Kickoff36.91Average Per Return0.04.0Kickoff Per Kickoff36.91Part Catch Per Kickoff36.931.6Part Catch Per Kickoff36.931.6Part Touchaback16.936.8 </td <td>Rushing</td> <td>9</td> <td>7</td>	Rushing	9	7
Printly33RT YARDS RNBING122346Rushing Atlempts3842Average Par Fusch4.85.9Rushing Tockholowin13Yards Call Rushing199262Yards Lost Rushing165186Competions-Attempts1821219.0Nerry ARDS PASSING163155Passing Tockholowing02Average Par Competions-Attempts6.39.8Average Par Competions-Attempts6.39.8Average Par Competions16.3155Passing Tockholowing02TOTAL OFFENSE YARDS347452Call offere party5.46.1Average Par Competions1.12.0Panalies: Number Varias11-606.52Purntiss: Namber Attempt6.0846.0Net Yards Par Play5.45.3Average Par Competions1.62.0Panalies: Number Yards1.02.0Panalies: Number Yards1.02.0Net Yards Par Play5.56.2.6Net Yards Par Play5.43.0Net Yards Par Play1.0.01.0So Yards1.0.01.0Net Yards Par Play5.46.2.6Net Yards Par Play5.46.2.6Net Yards Par Play1.0.01.0Net Yards Par Play1.0.01.0Net Yards Par Play1.0.01.0Net Yards Par Play1.0.01.0Net Y	Passing	6	7
NET VARDS RUSHING182246Average Per Rush4.85.9Bashing Touchdowns13Yards Gand Rushing19282Yards Gand Rushing1716IEV ANDS PASSING185186Completions Attempts - Int9.86-112-19.0Average Per Completion18.39.8Average Per Completion18.315.5Passing Touchdowns02TOTAL OFFENSE YARDS347432Total differe galays6461Average Gain Per Play5.47.1Fundies: Number-Lost1-12.0Purter-YARDS62.455.230Average Variation36.840Average Variation36.840Average Variation36.840Net Yards Per Print36.840Solvards Per Print36.840Solvards12Touchbacks12Fair catch31Solvards102Catch Per Nath36.840Solvards103Touchbacks13Fair catch31Average Variation45.562.6Nat' Yangs Per Nath36.840.6Nat' Salvards10.04.0Solvards10.04.0Touchbacks13Fair catch31Average Variation16.70.0Natis Per Nath5.562.6 <td></td> <td>3</td> <td>3</td>		3	3
Average Per Flanh4.85.9Bushing Touchdowns13Yards Gaired Rushing199262Yards Caired Rushing7716Dest Rushing Autors Caired Rushing165186Completions-Attempts-Int9-26-112-19-0Average Per Attempts-Int9-26-112-19-0Average Per Completion18.315.5Passing Touchdowns02Total OFFENSE YARDS347432Total OFFENSE YARDS5.47.1Fumbles: Number-Lost1-12.0Pontities: Number-Lost1-65.2Pontities: Number-Lost1-65.2Pontities: Number-Lost1-65.2Pontities: Number-Lost1.65.2Pontities: Number-Lost1.65.2Pontities: Number-Lost1.62.0Narage Yards Per Punt36.840Inside 2021So- Yards1.22Pari catch3.13Average Yards Per Ruth36.84.16Narage Yards Per Kickoff36.84.16Touchbacks13Pair Catch Yards1.03Average Per Ruth0.01.40Average Per Ruth0.04.00Average Per Ruth0.04.00Average Per Ruth0.01.10Fair Catch Yards0.01.10Pont Ruthser Vats TD0.004.00Average Per Ruth0.6233.15I tourter	NET YARDS RUSHING	182	246
Average Per Rinch4.85.9Natising Touchiowins13Yards Gained Rushing199282Yards Gained Rushing7716EVY ANDS PASSING165186Completions-Attempti-shint9-28-112:19-0Average Per Attempti6.39.8Average Per Attempti6.39.8Average Per Completion18.315.5Passing Touchiowins02TOTAL OFFENSE YARDS347432Total offense plays6.461Average Gain Per Play5.47.1Fumbles: Number-Lost11-696-52Punters: Number-Lost11-696-52Punters: Number-Lost11-696-52Punters: Number-Lost12.0Punters: Number-Lost12.0Newage Yards Per Punt36.5400Inside 2021So Yards12Touchtacks12Fair catch31Touchtacks13Touchtacks13Average Yards Per Kickoff36.841.6Touchtacks13Touchtacks13Average Yards Per Kickoff36.841.6Touchtacks13Touchtacks13Touchtacks13Average Yards Per Kickoff36.833.1Touchtacks133Average Yards Perform0.011.0 <t< td=""><td>Rushing Attempts</td><td>38</td><td>42</td></t<>	Rushing Attempts	38	42
Rushing13Yards Gained Rushing199282Yards Gained Rushing1716NET VARDS PASSING165186Completions-Kurshingt-Int928-11219-0Average Per Attempt6.39.8Average Per Attempt6.39.8Average Per Attempt6.39.8Average Per Attempt6.39.8TOTAL OFFENSE YARDS02TOTA OFFENSE YARDS347492TOTA OFFENSE YARDS6.46.1Average Gain Per Play5.47.1Fumbis: Number Vards1.142.0Ponalitis: Number Yards1.1696.52PUNTS-YARDS6.2455.230Average Vards Per Punt3.6.840Inside 202150- Yards1.12Touchbacks12Fair catch31Net Wards Per Punt3.6.840Inside 202150- Yards1.12Fair catch31Net Wards Per Kickoff3.841.6Net Wards Per Kickoff3.841.6Net wards Per Kickoff3.841.6Net wards Per Kickoff3.841.6Net wards Per Kickoff3.841.6Average Per Retur1.004.0Kickoff Atturs: Number Vards-TD0.004.0Vaerage Per Retur1.570.0Intercenters: Number Vards-TD0.604.0Vaerage Per		4.8	5.9
Yards Lais Rushing199282Yards Lais Rushing1716NET YARDS PASSING165186Completions-Attempt1shit928-112:190Average Per Attempt16.39.8Average Per Attempt6.315.5Passing Touchlowins02TOTAL OFFENSE YARDS347432Total offense plays6461Average Par Network1.66.3Average An Per Play5.47.1Fundise: Number-Lost1.66.632PUNTS-YARDS6.2455.233Average An Per Play6.846.0Netwage Yarak Der Punt36.840Inside 2021Sol-Yards12Touchbacks12Fair catch31Sol-Yards55.56.245Netwage Yards Per Punt36.841.6Inside 2027.498Vardag Per Rickoff36.841.6Touchbacks12Fair catch30Par Catch Yards1.03.4Sards Per Rickoff36.641.6Touchbacks10.0Par Catch Yards1.570.0Par Catch Yards0.01.10Par Catch Yards0.01.10Par Catch Yards0.00Par Catch Yards0.00.0Par Catch Yards0.00Par Catch Yards0.00.0Par Catch Yards0.0			
Yards Lost Rushing 17 16 NET YARDS PASSING 185 186 Completions Attempts Int 9261 12190 Average Per Attempt 6.3 6.8 Average Per Completion 18.3 15.5 Passing Touchdowns 0 2 Total offense plays 64 61 Average Gain Per Play 5.4 7.1 Pumbles: Number Vards 11.4 20 Penalties: Number Vards 64.60 62 Purst-YARDS 62.45 5.230 Average Yards Per Punt 40.8 46.0 Net Yards Per Punt 36.8 40 Inside 20 2 1 2 Fair catch 3 1 2 Average Yards Per Punt 36.8 46.0 3 Touchbacks 1 2 1 2 Fair catch 3 1 3 1 Vards Per Kickoff 55.5 62.6 3 1 Net Yards Per Kickoff		199	262
NET YARDS PASSING165166Completions-Attempts-Int9.639.83Average Per Attempt6.39.83Average Per Completion18.8315.5Passing Touchfowms02TOTAL OFFENSE YARDS347432Average Gain Per Play6.46.1Average Gain Per Play6.47.1Fumbles: Number-Lost11.696.52PUNTS-YARDS6.2455.230Average Gain Per Play3.68400Net Yards Per Punt36.8400Inside 202150- Yards12Fair Catch31150- Yards5.562.6KCKOFF-YARDS4.2227.438Conschasks13Touchbacks13Fair Catch Yards5.562.6Net Yards Per Klochf5.6.562.6Net Yards Per Klochf5.6.562.6Net Yards Per Klochf5.6.562.6Touchbacks13Fair Catch Yards0.01.4Average Per Return0.01.40Average Per Return5.70.0Intercept Per StorD0.401.10Average Per Return6.6233:15Intercept Per Return6.6233:15Intercept Per Return6.6333:15Intercept Per Return6.6333:15Intercept Per Return6.6433:15Intercept Per Return6.6433:15Int	-	17	
Average Par Attempt6.39.8Average Par Completion18.315.5Passing Touchdowns02TOTAL OFFENSE YARDS347432Total offense plays6461Average Gain Per Play5.47.1Fumber-Lost1-12-0Pentlitis: Number-Vast16.9652PUNTS-YARDS62.455-230Average Vatos Per Punt36.8400Nerage Vatos Per Punt36.8400Inside 2021Sol- Yards12Touchbacks12Touchbacks12Touchbacks12Touchbacks12Touchbacks13Fair catch55.562.6Net Yards Per Kickoff55.562.6Net Yards Per Kickoff55.562.6Net Yards Per Kickoff56.562.6Net Yards Per Kickoff56.562.6Pair catch wats13Fair catch Yards0.01.4-0Net Yards Per Kickoff15.70.0Punt returns: Number-Yards-TD0.01.1-0Average Per Return15.70.0Interceptions: Number Yards-TD0.01.1-0Average Per Return66.233.15Ind Quarter06.206.36Average Per Return05.633.15Ind Quarter0.60.5.3Ind Quarter0.60.5.3Ind Quarter2.40.	NET YARDS PASSING	165	186
Average Par Attempt6.39.8Average Par Completion18.315.5Passing Touchdowns02TOTAL OFFENSE YARDS347432Total offense plays6461Average Gain Per Play5.47.1Fumber-Lost1-12-0Pentlitis: Number-Vast16.9652PUNTS-YARDS62.455-230Average Vatos Per Punt36.8400Nerage Vatos Per Punt36.8400Inside 2021Sol- Yards12Touchbacks12Touchbacks12Touchbacks12Touchbacks12Touchbacks13Fair catch55.562.6Net Yards Per Kickoff55.562.6Net Yards Per Kickoff55.562.6Net Yards Per Kickoff56.562.6Net Yards Per Kickoff56.562.6Pair catch wats13Fair catch Yards0.01.4-0Net Yards Per Kickoff15.70.0Punt returns: Number-Yards-TD0.01.1-0Average Per Return15.70.0Interceptions: Number Yards-TD0.01.1-0Average Per Return66.233.15Ind Quarter06.206.36Average Per Return05.633.15Ind Quarter0.60.5.3Ind Quarter0.60.5.3Ind Quarter2.40.	Completions-Attempts-Int	9-26-1	12-19-0
Average Per Completion 18.3 15.5 Passing Touchdowns 0 2 Total ofFenSet VARDS 347 432 Total ofFenSet VARDS 64 61 Average Gam Per Piay 54 7.1 Fumbles: Number-Yards 11-1 20 Penaltis: Number-Yards 11-89 652 Average Am Per Part 40.8 46.0 Net Yards Per Punt 40.8 46.0 Inside 20 2 1 50- Yards Per Nath 36.8 40 Inside 20 2 1 20 Yards 3 1 7 Jouchbacks 1 2 Fair catch 3 1 Newago Yards Per Kickoff 55.5 62.6 Net Yards Per Kickoff 55.5 62.6 Net Yards Per Kickoff 56.8 41.6 Touchbacks 1 3 Fair Catch Yards 16.0 0 Newago Per Return 10-0 1-10 Newago Per Return			
Passing Touchdowns02TOTAL OFFENSE YARDS347432TOtal offense plays6461Average Gain Per Play5.47.1Fumbles: Number-Lost11.696.52Punts: Yards Per Punt6.2455.230Average Yards Per Punt36.840Inside 2021Sol- Yards12Touchbacks12Touchbacks12Sol- Yards6.2455.230Net Yards Per Punt36.840Inside 2021Sol- Yards12Touchbacks12Fair catch12Net Yards Per Kickoff55.562.6Net Yards Per Kickoff55.562.6Net Yards Per Kickoff36.841.6Touchbacks13Spir Catch Yards0.04.0Net Yards Per Kickoff15.70.0Punt returns: Number-Yards-TD0.404.0Kickoff returns: Number-Yards-TD0.404.1Kickoff returns: Number-Yards-TD0.404.1Fundie Return15.70.0Interceptions: Number-Yards-TD0.404.1Fundie Returns: Number-Yards-TD0.404.1Fundie Returns: Number-Yards-TD0.404.1Fundie Returns: Number-Yards-TD0.6265.6Sid Quater6902nd Quarter0.332.2Indicolancos Yards2.40.0 <tr< td=""><td></td><td>18.3</td><td></td></tr<>		18.3	
TOTAL OFFENSE YARDS347422Total offonse plays6461Average Gain Per Play5.47.1Fumbles: Number-Lost1-12-0Ponthies: Number-YardS6-2455-230PUNTS-YARDS6-2455-230Average Gain Per Punt36.8400Inside 202150+ Yards12Touchbacks12Fair catch31KICKOFF-YARDS42227438Average Yards Per Kickoff55.562.6Net Yards Per Kickoff55.562.6Net Yards Per Kickoff36.841.6Touchbacks13Fair catch31KICKOFF-YARDS42227438Average Yards Per Kickoff55.562.6Net Yards Per Fut0.04.0Kickoff-YARDS450Punt returns: Number-Yads-TD0.44.0Kickoff-Ruturns: Number-Yds-TD0.47-00.0Interceptions: Number-Yds-TD0.0.01.11-0Huredeguicos: Number-Yds-TD0.0.01.11-0Furble Returns: Number-Yds-TD0.0.01.11-0Huredeguicos: Number-Yds-TD0.0.03.3151 st Quarter0.92.40.5382 nd Quarter0.3.5411.064 th Quarter0.3.5411.064 th Quarter0.3.5411.064 Concessons3.32.2Touchbakes1.12.51 fied Zone Sconsens2.4			
Total offense plays6461Average Cain Per Play5.47.1Penalies: Number-Yards11-696.52PUNTS-YARDS6.2455.230Average Vards Per Punt36.8400Inside 2021Sol- Yards12Touchbacks12Touchbacks12Fair catch31KICKOFF-YARDS4.2227.438Average Yards Per Kickoff36.841.6Touchbacks13Touchbacks140.0Touchbacks10.0Interceptions: Number Yards-TD0.0Unit ettims: Number Yards62.00.84.02und ettims: Number Yards240.0Postestion Time24.40.0<		347	432
Average Gain Per Play 5.4 7.1 Fumbles: Number-Lost 1-1 2.0 Puntise: Number-Yards 6245 5230 PUNTS-YARDS 6245 5230 Average Yards Per Punt 36.8 40 Inside 20 2 1 50+ Yards 1 2 Touchbacks 1 2 Fair catch 3 1 KICKOFF-YARDS 4222 7438 Average Yards Per Kickoff 36.8 41.6 Touchbacks 1 3 Touchbacks 1 3 Fair Catch Yards 1 3 Verage Per Kickoff 36.8 41.6 Touchbacks 1 3 Fair Catch Yards 0 0 40 Kickoff returns: NumberYards-TD 10-0 14-0 Kickoff returns: NumberYards-TD 0.0 10-0 Interceptions: NumberYds-TD 0.0 1100 Mercega Per Return 15.7 0.0 Interce		64	61
Funbles: Number-Yards 1-1 2-0 Penalties: Number-Yards 11-69 6-52 Average Yards Per Punt 40.8 46.0 Net Yards Per Punt 36.8 40 Inside 20 2 1 50+ Yards 1 2 Touchbacks 1 2 Touchbacks 1 2 Average Yards Per Kickoff 3 1 KICKOFF-YARDS 4222 7.488 Average Yards Per Kickoff 36.8 41.6 Touchbacks 1 3 Fair Catch 36.8 41.6 Touchbacks 1 3 Para Touchbacks 1 3 Touchbacks 1 3 Para Touchbacks 1 3 Puri retures: Number-Yards-TD 0.0 4.0 Average Per Retur 0.0 4.0 Netoelleneous Yards 69 0 Posession Time 24.4 0.0 1st Ouarter 09.24 05.36 <td></td> <td></td> <td></td>			
Penalties: Number-Yards 11-69 6-52 PUNTS-YARDS 6-245 5-230 Average Yards Per Punt 36.8 40 Inside 20 2 1 50- Yards 1 2 Touchbacks 1 2 Touchbacks 1 2 KICKOFF-YARDS 4222 7-438 Average Yards Per Kickoff 55.5 62.6 Net Yards Per Kickoff 3.8.8 41.6 Touchbacks 1 3 Average Yards Per Kickoff 36.8 41.6 Touchbacks 1 3 Fair Catch Yards 1 3 Fair Catch Yards Per Kickoff 36.8 41.6 Yaverage Per Returm 0.0 4.40 Netrage Per Returm 0.0 4.00 Kickoff returms: Number-Yds-TD 0.40 0.0 Furbree Returms: Number-Yds-TD 0.40 0.0 Furbree Returms: Number-Yds-TD 0.40 0.0 Sade Sade Xitton 1.10 0.0			
PURTS-YARDS6-2455-230Average Yards Per Punt40.840.0Inside 202150- Yards21Touchbacks12Fair catch31KICKOFF-YARDS4.2227.438Average Yards Per Kickoff50.68.841.6Touchbacks13Touchbacks13Net Yards Per Kickoff50.68.41.6Touchbacks13Touchbacks13Touchbacks13Touchbacks13Touchbacks10Touchbacks13Touchbacks10Touchbacks10Touchbacks13Punt returns: Number Yards-TD0.01.4-0Average Per Return0.04.0Kickoff returns: Number Yds-TD0.001.11-0Interceptions: Number Yds-TD0.001.11-0Funble Returns: Number Yds-TD0.001.11-0Funble Returns: Number Yds-TD0.020.0Stouaref0.240.0Stouaref0.240.0Interceptions: Number Yds-TD0.240.0Stouaref0.3541.11.06Ind Quarter0.240.0Stouaref0.341.106Ind Quarter0.240.0Ret Zone Scones-Chances3.32.2Touchbown Sone Schances3.32.2Touchbownsins13.5<			
Average Yards Per Punt 40.8 46.0 Net Yards Per Punt 36.8 400 Inside 20 2 1 Sob Yards 1 2 Touchbacks 1 2 Fair catch 3 1 KICKOFF-VARDS 4:222 7438 Average Yards Per Kickoff 55.5 62.6 Net Yards Per Kickoff 36.8 41.6 Touchbacks 1 3 Fair Catch Yards 45 0 Punt returns: Number-Yards-TD 10-0 14-0 Average Per Return 0.0 4.0 Kickoff returns: Number-Yds-TD 3-47-0 0-0-0 Average Per Return 0.0 11-0 Functereptions: Number-Yds-TD 0-0-0 1-11-0 Fundle Returns: Number-Yds-TD 0-0-0 1-11-0 Fundle Returns: Number-Yds-TD 0-0-0 1-10-0 Miscellanous Yards 62.45 33:15 1 st Quarter 06:20 06:36 3rd Quarter 03:54 <t< td=""><td></td><td></td><td></td></t<>			
Net Yards Per Punt1 36.8 40 Inside 20 2 1 50+ Yards 1 2 Touchbacks 1 2 Fair catch 3 1 KICKOFF-YARDS 4.222 7.438 Average Yards Per Kickoff 36.8 41.6 Touchbacks 1 3 Fair Catch Yards 45 0 Pair Catch Yards 1.0-0 1-4.0 Average Yards Per Kickoff 36.8 41.6 Touchbacks 1 0 1.0-0 Pair Catch Yards 45 0 0 Put returns: Number-Yds-TD 1-0-0 1.4-0 4.0 Kickoff returns: Number-Yds-TD 0.0 1.10 1.00 Inscelareous Yards 69 0 0 Possession Time 26.45 33:15 1.10 Miscelareous Yards 69 0 1.06 Ind Quarter 05.36 33:15 1.106 Auf Quarter 0.354 1.10			
Inside 20 2 1 50+ Yards 1 2 Touchbacks 1 2 Touchbacks 3 1 Fair catch 3 1 KICKOFF-YARDS 4222 7-438 Average Yards Per Kickoff 55.5 62.6 Net Yards Per Kickoff 36.8 41.6 Touchbacks 1 3 Fair Catch Yards 45 0 Punt returns: Number-Yards-TD 1-0.0 1-4.0 Average Per Return 347-0 0-0.0 Kickoff returns: Number-Yds-TD 0.0 4.0 Kickoff returns: Number-Yds-TD 0.0 1.10.0 Interceptions: Number-Yds-TD 0.00 1.11.0 Fumble Returns: Number-Yds-TD 0.00 1.10.0 Miscellaneous Yards 69 0 Possession Time 26.45 33.15 1st Quarter 03.54 11.06 Ath Quarter 03.54 11.06 Ath Quarter 0.33 2.2			
50+ Yards 1 2 Touchbacks 3 1 Fair catch 3 1 KCKOFF-YARDS 4222 7-438 Average Yards Per Kickoff 55.5 62.6 Net Yards Per Kickoff 55.5 62.6 Net Yards Per Kickoff 38.8 41.6 Touchbacks 1 3 Fair Catch Yards 45 0 Punt returms: Number-Yds-TD 1-0-0 4.40 Average Per Returm 15.7 0.0 Average Per Return 15.7 0.0 Interceptions: Number-Yds-TD 0-0-0 111-0 Fumble Returns: Number-Yds-TD 0-0-0 111-0 Kickoff returns: Number-Yds-TD 0-0-0 111-0 Stocelaneous Yards 69 0 Possession Time 26:45 33:15 1st Quarter 09:24 05:36 3rd Quarter 09:34 11:06 4th Quarter 09:24 00 Red-Zone Scores-Chances 3-3 2-2 Touchdowns 1 2 Field goals </td <td></td> <td></td> <td></td>			
Touchbacks 1 2 Fair catch 3 1 KICKOFF-YARDS 4.222 7.438 Average Yards Per Kickoff 55.5 62.6 Net Yards Per Kickoff 36.8 41.6 Touchbacks 1 3 Fair Catch Yards 1 3 Pair Catch Yards 0 0 Punt returns: Number-Yards:TD 1.0-0 4.0 Average Per Return 0.0 4.0 Kickoff returns: Number-Yds:TD 3.47-0 0.00 Average Per Return 0.0 1.10.0 Interceptions: Number-Yds:TD 0.0.0 1.11.0 Fundle Returns: Number-Yds:TD 0.0-0 1.10.0 Fundle Returns: Number-Yds:TD 0.0-0 1.11.0 Fundle Returns: Number-Yds:TD 0.0-0 1.10.0 Fundle Returns: Number-Yds:TD 0.0-0 1.10.0 Fundle Returns: Number Yds:TD 0.0.0 8.40 Stockaner 0.9.2 0 0 Quarter 0.9.2 0.62.0 0.8.40 </td <td></td> <td></td> <td></td>			
Fair catch 3 1 KICKOFF-VARDS 4.222 7.438 Average Yards Per Kickoff 55.5 62.6 Net Yards Per Kickoff 36.8 41.6 Touchbacks 1 3 Fair Catch Yards 45 0 Punt returms: Number-Yards-TD 1-0-0 4.0 Average Per Returm 0.0 4.0 Kickoff returms: Number-Yds-TD 3-47-0 0-0 Average Per Returm 15.7 0.0 Interceptions: Number-Yds-TD 0-0-0 1-10-0 Kiscelf returns: Number-Yds-TD 0-0-0 0-0 Part Quarter 06:20 08:40 0 2nd Quarter 05:36 33:15 1 1st Quarter 07:07 07:53 1 Third-Down Conversions 1.13 7-14 Fouch-Down Conversions			
KICKOFF-YARDS 4-222 7-438 Average Yards Per Kickoff 55.5 62.6 Net Yards Per Kickoff 36.8 41.6 Touchbacks 1 3 Fair Catch Yards 45 0 Punt returms: Number-Yards-TD 1-0-0 1-4-0 Average Per Return 0.0 4.0 Average Per Return 15.7 0.0 Interceptions: Number-Yds-TD 0-0-0 1-11-0 Average Per Return 15.7 0.0 Interceptions: Number-Yds-TD 0-0-0 1-11-0 Fumble Returns: Number-Yds-TD 0-0-0 1-11-0 Fumble Returns: Number-Yds-TD 0-0-0 1-11-0 Fumble Returns: Number-Yds-TD 0-0-0 1-11-0 Fuscion Time 69 0 0 Possession Time 2645 33:15 15 1 st Quarter 06:20 08:40 2 2 nd Quarter 07:07 07:53 37 Third-Down Conversions 1-13 7-14 Fuel Zoand Sormes<			
Average Yards Per Kickoff 55.5 62.6 Net Yards Per Kickoff 36.8 41.6 Touchbacks 1 3 Fair Catch Yards 0 1 Pair Catch Yards 0 1 Puth returns: Number-Yards-TD 1-0-0 1-4-0 Average Per Return 0.0 4.0 Kickoff returns: Number-Yds-TD 3-47-0 0-0-0 Average Per Return 0.0 4.0 Interceptions: Number-Yds-TD 0-0-0 1-11-0 Fumible Returns: Number-Yds-TD 0-0-0 1-11-0 Fumible Returns: Number-Yds-TD 0-0-0 1-10-0 Miscellaneous Yards 69 0 Possession Time 26:45 33:15 1st Quarter 06:20 08:40 2nd Quarter 05:36 36 3rd Quarter 07:07 07:53 Third-Down Conversions 1-13 7-14 Fourth-Down Conversions 24 0-0 Red-Zone Scores-Chances 23 2 Touchdown <td></td> <td>-</td> <td></td>		-	
Net Yards Per Kickoff 36.8 41.6 Touchbacks 1 3 Fair Catch Yards 45 0 Punt returms: Number-Yards-TD 10-0 14-0 Average Per Returm 0.0 4.0 Kickoff returns: Number-Yds-TD 3-47-0 0-0-0 Average Per Return 15.7 0.0 Interceptions: Number-Yds-TD 0-0-0 1-11-0 Fumble Returns: Number-Yds-TD 0-0-0 1-10-0 Miscellaneous Yards 69 0 Possession Time 26:45 33:15 1 St Quarter 06:20 08:40 2nd Quarter 09:24 05:36 3rd Quarter 03:54 11:06 4th Quarter 07:07 07:53 Third-Down Conversions 1-13 7-14 Feid goals 2 0 Sacks By: Number-Yards 0-0 2 Field goals 2 0 Sacks By: Number-Yards 0-0 2 PAT Kicks 1-1 5-5			
Touchbacks 1 3 Fair Catch Yards 45 0 Punt returns: Number-Yards-TD 1-0.0 1-4-0 Average Per Return 0.0 4.0 Kickoff returns: Number-Yds-TD 3-47-0 0.0 Average Per Return 15.7 0.0 Average Per Return 0-0-0 1-11-0 Fumble Returns: Number-Yds-TD 0-0-0 1-11-0 Fundle Returns: Number-Yds-TD 0-0-0 1-11-0 Miscellaneous Yards 69 0 Possession Time 26:45 33:15 1 st Quarter 09:24 05:36 2nd Quarter 03:54 11:06 4th Quarter 07:07 07:53 Third-Down Conversions 1-13 7-14 Fourth-Down Conversions 2-4 0-0 Red-Zone Scores-Chances 3-3 2-2 Touchdowns 1 2 Field goals 2 0 PAT Kicks 1-1 55 PAT Kicks 1-1 0-0	-		
Fair Catch Yards 45 0 Punt returms: Number-Yards-TD 1-0-0 1-4-0 Average Per Return 0.0 4.0 Kickoff returns: Number-Yds-TD 3-47-0 0-0-0 Average Per Return 15.7 0.0 Interceptions: Number-Yds-TD 0-0-0 1-11-0 Emble Returns: Number-Yds-TD 0-0-0 1-11-0 Miscellaneous Yards 69 0 Possession Time 26:45 33:15 1st Quarter 06:20 08:40 2nd Quarter 09:24 05:36 3rd Quarter 07:07 07:53 Third-Down Conversions 1-13 7-14 Fourth-Down Conversions 2.4 0-0 Red-Zone Scores-Chances 3-3 2-2 Touchdowns 1 2 Field goals 2 0 Sacks By: Number-Yards 0-0 2-8 PAT Kicks 1-11 0-0 Field Goals 2-2 1-2			
Punt returns: Number-Yards-TD 1-0-0 1-4-0 Average Per Return 0.0 4.0 Kickoff returns: Number-Yds-TD 3-47-0 0-0-0 Average Per Return 15.7 0.0 Interceptions: Number-Yds-TD 0-0-0 1-11-0 Fumble Returns:: Number-Yds-TD 0-0-0 1-11-0 Miscellaneous Yards 69 0 Possession Time 26:45 33:15 1st Quarter 06:20 08:40 2nd Quarter 09:24 05:36 3rd Quarter 07:07 07:53 Third-Down Conversions 1-13 7-14 Fourth-Down Conversions 24 0-0 Red-Zone Scores-Chances 3-3 2-2 Touchdowns 1 2 Field goals 2 0 Sacks By: Number-Yards 0-0 2-8 PAT Kicks 1-1 5-5 2Pts Conversions 1-1 0-0			
Average Per Return 0.0 4.0 Kickoff returns: Number-Yds-TD 3-47-0 0-0-0 Average Per Return 15.7 0.0 Interceptions: Number-Yds-TD 0-0-0 1-11-0 Fumble Returns: Number-Yds-TD 0-0-0 1-10-0 Miscellaneous Yards 69 0 Possession Time 26:45 33:15 1st Quarter 06:20 06:40 2nd Quarter 09:24 05:36 3rd Quarter 07:07 07:53 Third-Down Conversions 1-13 7-14 Fourth-Down Conversions 2-4 0-0 Red-Zone Scores-Chances 3-3 2-2 Touchdowns 2 0 3 Field goals 2 0 3 Sacks By: Number-Yards 0-0 2-8 PAT Kicks 1-1 0-0 Field Goals 2-2 1-2			
Kickoff returns: Number-Yds-TD 3-47-0 0-0-0 Average Per Return 15.7 0.0 Interceptions: Number-Yds-TD 0-0-0 1-11-0 Fumble Returns: Number-Yds-TD 0-0-0 1-10-0 Miscellaneous Yards 69 0 Possession Time 26:45 33:15 1st Quarter 09:24 05:36 3rd Quarter 09:24 05:36 3rd Quarter 07:07 07:53 Third-Down Conversions 1-13 7-14 Fourth-Down Conversions 24 0-0 Red-Zone Scores-Chances 3-3 2-2 Touchdowns 1 2 0 Field goals 0-0 2-8 0 Sacks By: Number-Yards 0-0 2-8 0 Field Goals 2-1 0-0 2-8			
Average Per Return 15.7 0.0 Interceptions: Number-Yds-TD 0-0-0 1-11-0 Fumble Returns: Number-Yds-TD 0-0-0 1-10-0 Miscellaneous Yards 69 0 Possession Time 26:45 33:15 1st Quarter 06:20 08:40 2nd Quarter 09:24 05:36 3rd Quarter 03:54 11:06 4th Quarter 07:07 07:53 Third-Down Conversions 1-13 7-14 Fourth-Down Conversions 2-4 0-0 Red-Zone Scores-Chances 3-3 2-2 Touchdowns 1 2 Field goals 2 0 Sacks By: Number-Yards 0-0 2-8 PAT Kicks 1-1 5-5 2Pts Conversions 1-1 0-0			
Interceptions: Number-Yds-TD 0-0-0 1-11-0 Fumble Returns: Number-Yds-TD 0-0-0 1-10-0 Miscellaneous Yards 69 0 Possession Time 26:45 33:15 1st Quarter 06:20 08:40 2nd Quarter 09:24 05:36 3rd Quarter 03:54 11:06 4th Quarter 07:07 07:53 Third-Down Conversions 1-13 7-14 Fourth-Down Conversions 2-2 0 Red-Zone Scores-Chances 3-3 2-2 Touchdowns 1 2 Field goals 2 0 Sacks By: Number-Yards 0-0 2-8 PAT Kicks 1-1 5-5 2Pts Conversions 1-1 0-0			
Fumble Returns: Number-Yds-TD 0-0-0 1-10-0 Miscellaneous Yards 69 0 Possession Time 26:45 33:15 1st Quarter 06:20 08:40 2nd Quarter 09:24 05:36 3rd Quarter 03:54 11:06 4th Quarter 07:07 07:53 Third-Down Conversions 1-13 7-14 Fourth-Down Conversions 2-4 0-0 Red-Zone Scores-Chances 3-3 2-2 Touchdowns 1 2 Field goals 2 0 Sacks By: Number-Yards 0-0 2-8 PAT Kicks 1-1 5-5 2Pts Conversions 1-1 0-0 Field Goals 2-2 1-2			
Miscellaneous Yards 69 0 Possession Time 26:45 33:15 1st Quarter 06:20 08:40 2nd Quarter 09:24 05:36 3rd Quarter 03:54 11:06 4th Quarter 07:07 07:53 Third-Down Conversions 1-13 7-14 Fourth-Down Conversions 2-4 0-0 Red-Zone Scores-Chances 3-3 2-2 Touchdowns 1 2 Field goals 2 0 Sacks By: Number-Yards 0-0 2-8 PAT Kicks 1-1 5-5 2Pts Conversions 1-1 0-0 Field Goals 2-2 1-1			
Possession Time 26:45 33:15 1st Quarter 06:20 08:40 2nd Quarter 09:24 05:36 3rd Quarter 03:54 11:06 4th Quarter 07:07 07:53 Third-Down Conversions 1-13 7-14 Fourth-Down Conversions 2-4 0-0 Red-Zone Scores-Chances 3-3 2-2 Touchdowns 1 2 Field goals 2 0 Sacks By: Number-Yards 0-0 2-8 PAT Kicks 1-1 5-5 2Pts Conversions 1-1 0-0 Field Goals 2-2 1-2			
1st Quarter 06:20 08:40 2nd Quarter 09:24 05:36 3rd Quarter 03:54 11:06 4th Quarter 07:07 07:53 Third-Down Conversions 1-13 7-14 Fourth-Down Conversions 2-4 0-0 Red-Zone Scores-Chances 3-3 2-2 Touchdowns 1 2 Field goals 2 0 Sacks By: Number-Yards 0-0 2-8 PAT Kicks 1-1 5-5 2Pts Conversions 1-1 0-0 Field Goals 2-2 1-2			
2nd Quarter 09:24 05:36 3rd Quarter 03:54 11:06 4th Quarter 07:07 07:53 Third-Down Conversions 1-13 7-14 Fourth-Down Conversions 2-4 0-0 Red-Zone Scores-Chances 3-3 2-2 Touchdowns 1 2 Field goals 2 0 Sacks By: Number-Yards 0-0 2-8 PAT Kicks 1-1 5-5 2Pts Conversions 1-1 0-0 Field Goals 2-2 1-2			
3rd Quarter 03:54 11:06 4th Quarter 07:07 07:53 Third-Down Conversions 1-13 7-14 Fourth-Down Conversions 2-4 0-0 Red-Zone Scores-Chances 3-3 2-2 Touchdowns 1 2 Field goals 2 0 Sacks By: Number-Yards 0-0 2-8 PAT Kicks 1-1 5-5 2Pts Conversions 1-1 0-0 Field Goals 2-2 1-1			
4th Quarter 07:07 07:53 Third-Down Conversions 1-13 7-14 Fourth-Down Conversions 2-4 0-0 Red-Zone Scores-Chances 3-3 2-2 Touchdowns 1 2 Touchdowns 1 2 Field goals 2 0 Sacks By: Number-Yards 0-0 2-8 PAT Kicks 1-1 5-5 2Pts Conversions 1-1 0-0 Field Goals 2-2 1-2			
Third-Down Conversions1-137-14Fourth-Down Conversions2-40-0Red-Zone Scores-Chances3-32-2Touchdowns12Field goals20Sacks By: Number-Yards0-02-8PAT Kicks1-15-52Pts Conversions1-10-0Field Goals2-21-2			
Fourth-Down Conversions2-40-0Red-Zone Scores-Chances3-32-2Touchdowns12Field goals20Sacks By: Number-Yards0-02-8PAT Kicks1-15-52Pts Conversions1-10-0Field Goals2-21-2			
Red-Zone Scores-Chances3-32-2Touchdowns12Field goals20Sacks By: Number-Yards0-02-8PAT Kicks1-15-52Pts Conversions1-10-0Field Goals2-21-2			
Touchdowns12Field goals20Sacks By: Number-Yards0-02-8PAT Kicks1-15-52Pts Conversions1-10-0Field Goals2-21-2			
Field goals20Sacks By: Number-Yards0-02-8PAT Kicks1-15-52Pts Conversions1-10-0Field Goals2-21-2			
Sacks By: Number-Yards 0-0 2-8 PAT Kicks 1-1 5-5 2Pts Conversions 1-1 0-0 Field Goals 2-2 1-2			
PAT Kicks 1-1 5-5 2Pts Conversions 1-1 0-0 Field Goals 2-2 1-2	-		
2Pts Conversions 1-1 0-0 Field Goals 2-2 1-2			
Field Goals 2-2 1-2			
Points on rumover U 14			
	Points on Turnover	U	14





FULL GAME SOUTHERN MISS.

# Name	:	Solo	Ast	Total	Sacks-Yds	TFL-Yds	FF	FR-Yds	Int-Yds	BrUp	Blks	QBH
17 Tre' Pinkney		2	6	8	0.0-0	0.0-0	0	0-0	0-0	0	0	0
15 Ja'Len Sims		1	6	7	0.0-0	0.0-0	0	0-0	0-0	1	0	0
2 Micheal Caraway, J	r.	3	3	6	0.0-0	1.0-1	0	0-0	0-0	0	0	0
5 Jay Jones		2	3	5	0.0-0	0.0-0	0	0-0	0-0	0	0	0
16 Braxton Myers		2	2	4	0.0-0	1.0-1	0	0-0	0-0	1	0	0
3 Elijah Sabbatini		0	4	4	0.0-0	0.0-0	0	0-0	0-0	0	0	0
6 Dylan Lawrence		3	0	3	0.0-0	1.0-2	0	0-0	0-0	0	0	1
96 Jalen Williams		1	2	3	0.0-0	0.0-0	0	0-0	0-0	0	0	0
8 Jalil Clemons		1	2	3	0.0-0	0.5-1	0	0-0	0-0	0	0	0
23 Ryan Johnson		1	2	3	0.0-0	0.0-0	0	0-0	0-0	0	0	1
0 Brendan Toles		1	2	3	0.0-0	0.0-0	0	0-0	0-0	1	0	0
12 Ques McNeal		2	0	2	0.0-0	0.0-0	0	0-0	0-0	0	0	0
14 Jameer Lewis		2	0	2	0.0-0	0.0-0	0	0-0	0-0	0	0	0
93 Caleb Moore		1	1	2	0.0-0	0.0-0	0	0-0	0-0	0	0	0
35 Chris Jones		0	2	2	0.0-0	0.5-1	0	0-0	0-0	0	0	0
51 Demeco Roland		0	2	2	0.0-0	0.0-0	0	0-0	0-0	0	1	0
13 Will James		1	0	1	0.0-0	0.0-0	0	0-0	0-0	0	0	0
9 Kolbe Cage		0	1	1	0.0-0	0.0-0	0	0-0	0-0	0	0	0
3 Ethan Crawford		0	1	1	0.0-0	0.0-0	0	0-0	0-0	0	0	0
1 Tiaquelin Mims		0	1	1	0.0-0	0.0-0	0	0-0	0-0	0	0	0
45 Caleb Bryant		0	1	1	0.0-0	0.0-0	0	0-0	0-0	0	0	0
36 Brodarius Lewis		0	1	1	0.0-0	0.0-0	0	0-0	0-0	0	0	0
	Totals	23	42	65	0.0-0	4.0-6	0	0-0	0-0	3	1	2

ULM

#	Name		Solo	Ast	Total	Sacks-Yds	TFL-Yds	FF	FR-Yds	Int-Yds	BrUp	Blks	QBH
8	Carl Fauntroy		2	7	9	0.0-0	0.0-0	1	0-0	0-0	0	0	0
35	Carl Glass Jr.		1	6	7	0.0-0	0.0-0	0	0-0	0-0	0	0	0
18	Kevontay Wells		4	2	6	0.5-3	2.5-10	0	0-0	0-0	0	0	0
27	Stephen Saywahn		3	2	5	0.0-0	1.0-1	0	0-0	0-0	0	0	0
6	Tyrese Hopkins		1	4	5	0.0-0	0.0-0	0	0-0	0-0	0	0	3
0	Tristan Shorter		2	2	4	1.0-3	1.0-3	0	0-0	0-0	0	0	2
14	Jaylan Ware		1	3	4	0.5-2	0.5-2	0	0-0	0-0	0	0	1
12	Wydett Williams Jr.		0	4	4	0.0-0	0.0-0	0	1-10	1-11	0	0	0
7	Daniel Knudsen		1	2	3	0.0-0	0.0-0	0	0-0	0-0	0	0	0
1	Car'lin Vigers		1	2	3	0.0-0	0.0-0	0	0-0	0-0	0	0	0
5	Billy Pullen		1	2	3	0.0-0	0.5-1	0	0-0	0-0	0	0	0
21	Lynard Harris		1	2	3	0.0-0	0.0-0	0	0-0	0-0	0	0	0
9	Andre Mack		2	0	2	0.0-0	0.0-0	0	0-0	0-0	0	0	0
2	Korian Wilson		0	2	2	0.0-0	0.0-0	0	0-0	0-0	1	0	0
92	James Smith		1	0	1	0.0-0	0.0-0	0	0-0	0-0	0	0	0
29	La'Garrius Sims		1	0	1	0.0-0	0.0-0	0	0-0	0-0	0	0	0
20	Jyren Ester		1	0	1	0.0-0	0.0-0	0	0-0	0-0	0	0	0
38	Markeegan Gray		1	0	1	0.0-0	0.0-0	0	0-0	0-0	0	0	0
4	Travor Randle		0	1	1	0.0-0	0.0-0	0	0-0	0-0	0	0	0
90	Jaden Hamlin		0	1	1	0.0-0	0.5-0	0	0-0	0-0	0	0	1
15	Kristopher Robinson		0	0	0	0.0-0	0.0-0	0	0-0	0-0	1	0	0
		Totals	24	42	66	2.0-8	6.0-17	1	1-10	1-11	2	0	7





SOUTH	ERN MIS	S.	ULM		
Pos	##	OFFENSE	Pos	##	OFFENSE
RB	0	Clark, Rodrigues	WR	1	McGruder, Amir
WR	1	Mims, Tiaquelin	QB	10	Armenta, Aidan
WR	11	Dalton, Davis	RB	22	Hardy, Ahmad
QB	3	Crawford, Ethan	WR	3	Wells, Davon
OL	54	Conti, Zack	OL	50	Miller, Carter
OL	56	Nunnery, Greg	OG	56	Mickle, Jay
OL	58	Lawson, Drew	OL	65	Smith, Devon
OL	61	Cavazos Jr., Gabe	OL	75	McBroom, Que
OL	78	Lucas, Dontae	OL	77	Steele, Reese
TE	8	Reid, Justyn	TE	80	Sullivan Jr., Nate
WR	9	Simmons, Larry	TE	85	Green, Rylan
Pos	##	DEFENSE	Pos	##	DEFENSE
S	13	James, Will	CB	1	Vigers, Car'lin
LB	15	Sims, Ja'Len	DB	12	Williams Jr., Wydett
DB	16	Myers, Braxton	CB	13	Godsey Jr, David
LB	17	Pinkney, Tre'	DL	14	Ware, Jaylan
DB	2	Caraway, Jr., Micheal	DL	18	Wells, Kevontay
DL	23	Johnson, Ryan	LB	35	Glass Jr., Carl
DB	5	Jones, Jay	LB	4	Randle, Travor
DL	51	Roland, Demeco	DE	5	Pullen, Billy
S	6	Lawrence, Dylan	LB	6	Hopkins, Tyrese
LB	8	Clemons, Jalil	DB	8	Fauntroy, Carl
DT	96	Williams, Jalen	DL	97	Barquet Jr., Earl

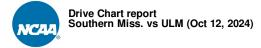
Southern Miss.

0-Toles, Brendan, 1-Baker, Desmyn, 12-McNeal, Ques, 13-Jackson, Dannis, 14-Lewis, Jameer, 15-Jesiolowski, Reed, 2-Pittman, Chandler, 20-Knox, Cameron, 20-Gray, JQ, 24-Washington, Jalen, 25-Henry, Tre'Mon, 27-Kelly, Dante, 3-Sabbatini, Elijah, 30-Lofton, Bryce, 30-Jones, Miles, 33-Sledge, Avery, 35-Jones, Chris, 36-Lewis, Brodarius, 39-Milliron, Brennen, 40-Moore, Khalid, 41-Gibbs, Connor, 45-Bryant, Caleb, 5-Clay, Kenyon, 50-Saxton, Wil, 53-Harper, Joseph, 55-Pollard, Klabron, 59-Hayes, Chris, 6-Butler, J.J., 7-Puckett, Hayes, 71-Welch, Tanner, 74-Rogers, Luke, 80-Hales, Zavian, 86-Stewart, Luke, 9-Cage, Kolbe, 93-Moore, Caleb, 98-Stein, Andrew

ULM

0-Shorter, Tristan, 0-Griffin, Tyler, 12-Campbell, Javon, 14-Booty, General, 15-Robinson, Kristopher, 16-Langston, Seidrion, 17-Herring, Hunter, 18-Curry, Taven, 19-Kimber, Justin, 2-Wilson, Korian, 2-Godfrey, Jake, 20-Ester, Jyren, 21-Harris, Lynard, 23-Norman, Charles, 24-Smith, Chris, 26-Galloway, Bennett, 27-Saywahn, Stephen, 28-Anderson, Davin, 29-Sims, La'Garrius, 32-Torres, Nick, 33-Wells, Andrew, 38-Gray, Markeegan, 4-Jones, James, 41-Howell, Dylan, 43-Stagg, Luke, 44-Carbajal III, Alvino, 47-Ryan, Makenzie, 48-Wilson, Nolan, 5-Cole, Artis, 54-Drillette, Brett, 6-Campbell VI, Wesley, 7-Knudsen, Daniel, 82-Stovall, Si, 88-Nixon, Julian, 9-Mack, Andre, 90-Hamlin, Jaden, 91-Ware, Amarion, 92-Smith, James, 99-Larson, Max





SOUTHERN MISS.

			Drive Starte	ed		Drive Ended		Consu	med
Team	Qtr	Spot	Time	Obtained	Spot	Time	How lost	PI - Yds	TOP
USM	1st	USM34	12:51	Punt	USM39	12:06	Punt	3 - 5	00:45
USM		USM37	08:43	Punt	ULM04	03:08	*FIELD GOAL	11 - 59	05:35
USM	2nd	USM25	15:00	Kickoff	ULM47	14:14	Fumble	2 - 28	00:46
USM		USM25	13:19	Kickoff	ULM50	10:07	Punt	5 - 25	03:12
USM		USM20	06:31	Punt	ULM40	02:44	Punt	9 - 40	03:47
USM		USM01	01:41	Punt	ULM19	00:02	*FIELD GOAL	7 - 80	01:39
USM	3rd	USM25	15:00	Kickoff	USM33	12:55	Punt	3 - 8	02:05
USM		USM21	08:44	Kickoff	USM33	07:01	Punt	5 - 12	01:43
USM	4th	USM06	14:04	Kickoff	USM08	12:32	Punt	3 - 2	01:32
USM		USM35	09:04	Kickoff	ULM49	07:18	Downs	5 - 16	01:46
USM		USM20	05:01	Punt	USM19	03:38	Interception	41	01:23
USM		USM22	02:38	Kickoff	ULM00	00:22	*TOUCHDOWN	9 - 78	02:16

Southern Miss.	Q1	Q2	Q3	Q4	H1	H2	Total
Time of possession	06:20	09:24	03:54	07:07	15:44	11:01	26:45
3rd down conversions	1-3	0-4	0-2	0-4	1-7	0-6	1-13
Average field position	USM36	USM18	USM23	USM21	USM24	USM22	USM23
4th down conversions	0-0	1-1	0-0	1-3	1-1	1-3	2-4

ULM

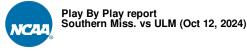
	ĺ		Drive S	tarted	l l		Drive	e Ended		Cons	umed
Team	Qtr	Spot	Time	Obta	ined	Spot	Time		How lost	PI - Yds	TOP
ULM	1st	ULM25	15:00	Kic	koff	ULM16	12:51		Punt	39	02:09
ULM		ULM07	12:06	Ρι	unt	ULM25	08:43		Punt	6 - 18	03:23
ULM		ULM25	03:08	Kic	koff	USM00	00:00	*	OUCHDOWN	6 - 75	03:08
ULM	2nd	USM43	14:14	Fun	nble	USM00	13:19	*	OUCHDOWN	3 - 43	00:55
ULM		ULM12	10:07	Ρι	unt	USM43	06:31		Punt	7 - 45	03:36
ULM		ULM20	02:44	Ρι	unt	ULM40	01:41		Punt	4 - 20	01:03
ULM		ULM38	00:02	Kic	koff	ULM36	00:00		End of half	12	00:02
ULM	3rd	ULM29	12:55	Ρι	unt	USM28	08:50	*	FIELD GOAL	7 - 43	04:05
ULM		ULM37	07:01	Ρι	unt	ULM35	05:59		Unknown	12	01:02
ULM		ULM35	05:59	Unki	nown	USM23	02:08		Missed FG	7 - 42	03:51
ULM		ULM25	02:07	Kic	koff	USM00	14:09	*7	OUCHDOWN	6 - 75	02:58
ULM	4th	USM49	12:32	Pu	unt	USM00	09:04	*7	OUCHDOWN	6 - 49	03:28
ULM		ULM49	07:18	Dov	wns	USM50	05:01		Punt	3 - 1	02:17
ULM		USM34	03:38	Interc	eption	USM00	02:43	*	OUCHDOWN	2 - 34	00:55
ULM		USM48	00:22	Kic	koff	USM44	00:00		End of half	1 - 4	00:22
ULM				Q1	Q2	Q3		Q4	H1	H2	Total
Time of po	ssession			08:40	05:36	11:06	0	07:53	14:16	18:59	33:15
3rd down d	conversions			2-4	1-3	3-5		1-2	3-7	4-7	7-14
Average fi	eld position			ULM19	ULM32	ULM32	U	SM45	ULM26	ULM43	ULM35
4th down o	conversions			0-0	0-0	0-0		0-0	0-0	0-0	0-0





			Drive Star	ted		Drive E	inded	Consur	ned
Team	Qtr	Spot	Time	Obtained	Spot	Time	How lost	PI - Yds	TOP
ULM	1st	ULM25	15:00	Kickoff	ULM16	12:51	Punt	39	02:09
USM		USM34	12:51	Punt	USM39	12:06	Punt	3 - 5	00:45
ULM		ULM07	12:06	Punt	ULM25	08:43	Punt	6 - 18	03:23
USM		USM37	08:43	Punt	ULM04	03:08	*FIELD GOAL	11 - 59	05:35
ULM		ULM25	03:08	Kickoff	USM00	00:00	*TOUCHDOWN	6 - 75	03:08
USM	2nd	USM25	15:00	Kickoff	ULM47	14:14	Fumble	2 - 28	00:46
ULM		USM43	14:14	Fumble	USM00	13:19	*TOUCHDOWN	3 - 43	00:55
USM		USM25	13:19	Kickoff	ULM50	10:07	Punt	5 - 25	03:12
ULM		ULM12	10:07	Punt	USM43	06:31	Punt	7 - 45	03:36
USM		USM20	06:31	Punt	ULM40	02:44	Punt	9 - 40	03:47
ULM		ULM20	02:44	Punt	ULM40	01:41	Punt	4 - 20	01:03
USM		USM01	01:41	Punt	ULM19	00:02	*FIELD GOAL	7 - 80	01:39
ULM		ULM38	00:02	Kickoff	ULM36	00:00	End of half	12	00:02
USM	3rd	USM25	15:00	Kickoff	USM33	12:55	Punt	3 - 8	02:05
ULM		ULM29	12:55	Punt	USM28	08:50	*FIELD GOAL	7 - 43	04:05
USM		USM21	08:44	Kickoff	USM33	07:01	Punt	5 - 12	01:43
ULM		ULM37	07:01	Punt	ULM35	05:59	Unknown	12	01:02
ULM		ULM35	05:59	Unknown	USM23	02:08	Missed FG	7 - 42	03:51
ULM		ULM25	02:07	Kickoff	USM00	14:09	*TOUCHDOWN	6 - 75	02:58
USM	4th	USM06	14:04	Kickoff	USM08	12:32	Punt	3 - 2	01:32
ULM		USM49	12:32	Punt	USM00	09:04	*TOUCHDOWN	6 - 49	03:28
USM		USM35	09:04	Kickoff	ULM49	07:18	Downs	5 - 16	01:46
ULM		ULM49	07:18	Downs	USM50	05:01	Punt	3 - 1	02:17
USM		USM20	05:01	Punt	USM19	03:38	Interception	41	01:23
ULM		USM34	03:38	Interception	USM00	02:43	*TOUCHDOWN	2 - 34	00:55
USM		USM22	02:38	Kickoff	ULM00	00:22	*TOUCHDOWN	9 - 78	02:16
ULM		USM48	00:22	Kickoff	USM44	00:00	End of half	1 - 4	00:22





1st Quarter

Southern Miss. wins toss and will kickoff; ULM will defend North end-zone.

(15:00) #86 L.Stewart kickoff 65 yards to the ULM00, Touchback.

ULM drive starts at 15:00

- 1-10 ULM25 (15:00) No Huddle-Shotgun #22 A.Hardy rush right for 1 yard gain to the ULM26 (#17 T.Pinkney; #15 J.Sims).
- 2-9 ULM26 (14:25) No Huddle-Shotgun #22 A.Hardy rush right for 1 yard gain to the ULM27 (#16 B.Myers; #17 T.Pinkney).
- 3-8 ULM27 (13:45) No Huddle-Shotgun ULM rush middle for 11 yards loss to the ULM16 fumbled by ULM at ULM20 recovered by ULM #65 D.Smith at ULM16, End Of Play.
- 4-19 ULM16 (12:59) #47 M.Ryan punt 40 yards to the USM44 #1 T.Mims return 16 yards to the ULM40 (#41 D.Howell), out of bounds PENALTY USM Holding (#8 J.Clemons) 10 yards from USM44 to USM34. 3 plays, -9 yards, 02:09

Southern Miss. drive starts at 12:51

- 1-10 USM34 (12:48) No Huddle-Shotgun #0 R.Clark rush middle for 5 yards gain to the USM39 (#35 C.Glass Jr.; #14 J.Ware).
- 2-5 USM39 (12:25) No Huddle-Shotgun #3 E.Crawford pass incomplete short right to #9 L.Simmons thrown to ULM50 QB hurried by #6 T.Hopkins.
- 3-5 USM39 (12:14) No Huddle-Shotgun #3 E.Crawford pass incomplete short right to #9 L.Simmons thrown to USM47.
- 4-5 USM39 (12:12) #30 B.Lofton punt 54 yards to the ULM07 fair catch by #3 D.Wells at ULM07.

3 plavs.	F	00.45
3 niave	5 Varne	111125

ULM o	drive sta	arts at 12:06				s piays,	J yaiu	5, 00.45					
2-2 3-1	ULM07 ULM15 ULM16 ULM18	(12:06) Timeout (12:05) No Hudo (11:35) No Hudo (11:02) No Hudo (10:21) No Hudo (#17 T.Pinkney;	dle-Shotgun # dle-Shotgun # dle #17 H.Hei dle #10 A.Arm	#22 A.Ha rring rus nenta pa	ardy ru h midd	sh middle f lle for 2 yar	for 1 ya rds gai	ard gain to n to the UL	the ULM16 .M18 (#15 J	(#15 J.Sims; #1 Sims; #96 J.Wi	7 T.Pinkney). Iliams), 1ST DC	WN.	R1
2-7	ULM21	(09:45) No Hudo (09:26) Timeout	dle #4 J.Jone		niddle f	or 6 yards	gain to	o the ULM2	7 (#17 T.Pi	nkney; #2 M.Ca	raway, Jr.).		
-	ULM27 ULM25	(09:20) No Hudo (08:49) #47 M.F	dle #4 J.Jone				atch b	y #1 T.Mim			nes).		
		s. drive starts a											
		(08:43) No Hude the ULM49, out	of bounds at	ULM49,	1ST E	ÓOWN.				•		yards to	P1
2-3	ULM42	(08:15) No Hude PENALTY ULM	Offside (#16	S.Langs	ton) 5	yards from	ULM4	42 to ULM3	7, 1ST DÒV	WN. NO PLÁY.	7 D.Knudsen).		X2
	ULM37 ULM33	(07:31) No Hudo (07:02) No Hudo DOWN.									s Jr.; #8 C.Faun	troy), 1ST	R3
2-7	ULM20 ULM17 ULM14	(06:33) No Hudo (06:02) No Hudo	dle #0 R.Clarl	k rush le	ft for 3	yards gair	ו to the	e ULM14 (#	35 C.Glass	Jr.; #6 T.Hopki		ntroy),	R4
2-G 3-G	ULM09 ULM04 ULM01 ULM04	(04:45) No Hudo (04:18) No Hudo (03:50) No Hudo (03:12) #41 C.G	dle-Shotgun # dle-Shotgun #	‡0 R.Cla ‡3 E.Cra	rk rush wford : ot from	n middle for sacked for 22 yards (r 3 yaro loss of GOOD	ds gain to t f 3 yards to (H: #30 B.I	he ULM01 (the ULM04	#6 T.Hopkins; # (#0 T.Shorter)	4 T.Randle).		
						Southern							
						11 plays,	59 yar	ds, 05:35					
ULM o	drive sta	(03:08) Timeout (03:08) #86 L.Si arts at 03:08		62 yard	s to the	e ULM03 fa	air cato	ch by #3 D.	Wells at ULI	M03.			
		(03:07) No Hudo (#2 M.Caraway,	Jr.), 1ST DO	WN.		•			0	,	,		P2
	ULM41	ÙLM4Ó (#2 M.C	araway, Jr.).				•			•	, for 1 yard loss	s to the	
	ULM40 ULM43	(02:01) No Hude (01:17) No Hude End Of Play, 1S	dle #10 A.Arm								8 yards to the l	JSM39,	P3
2-5		(00:38) No Hudo (00:01) No Hudo #99 M.Larson ki	dle #22 A.Har dle #22 A.Har	dy rush	right fo	or 34 yards	s gain t	o the USM				Ν.	R4
						Southern	Miss.	3, ULM 7.					
						6 plays, 7	75 yard	ds, 03:08					·
•		•	Time	-		Downs	-		ersions	D	Burning	D	
Summ		Sco		R	<u>P</u>	X	<u>T</u>	3rd	4td	Rushing	Passing	Penaltie	es
Southe ULM	ern Miss		3 06:20 7 08:40	2 2	1 2	1 0	4 4	1-3 2-4	0-0 0-0	10-45 11-48	1-3-0-14 4-4-0-36	1-10 1-5	

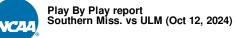




| | |
 | |
 |
 | |
 | USM | | | | ULM | |
 |
|--------|--
--
--|---
--

--
---|--|--|--|---|---
---|---|---|--|
| | |
 | |
 |
 | |
 | 3 | | | | 7 | |
 |
| | |
 | |
 |
 | |
 | 4 | | | | 4 | |
 |
|) | |
 | |
 |
 | |
 | 10-45 | | | | 11-48 | 3 |
 |
| | |
 | |
 |
 | |
 | 14 | | | | 36 | |
 |
| | |
 | |
 |
 | |
 | 1-3-0 | | | | 4-4-0 |) |
 |
| YS-YAR | DS |
 | |
 |
 | |
 | 13-59 | | | | 15-84 | 1 |
 |
| | |
 | |
 |
 | |
 | 0-0 | | | | 0-0 | |
 |
| | |
 | |
 |
 | |
 | 1-0 | | | | 0-0 | |
 |
| | |
 | |
 |
 | |
 | 0-0 | | | | 0-0 | |
 |
| rds | |
 | |
 |
 | |
 | 0-0 | | | | 0-0 | |
 |
| | |
 | |
 |
 | |
 | 1-54.0 | | | | 2-39. | 0 |
 |
| | |
 | |
 |
 | |
 | 0-0 | | | | 1-0 | |
 |
| | |
 | |
 |
 | |
 | 1-10 | | | | 1-5 | |
 |
| | |
 | |
 |
 | |
 | 06:20 | | | | 08:40 |) |
 |
| \$ | |
 | |
 |
 | |
 | 1 of 3 | | | | 2 of 4 | 4 |
 |
| าร | |
 | |
 |
 | |
 | 0 of 0 | | | | 0 of (| C |
 |
| ces | |
 | |
 |
 | |
 | 1-1 | | | | 0-0 | |
 |
| SOU | THER | N MISS
 | |
 |
 | |
 | | ULI | М | | | |
 |
| No. | Gain | Loss
 | Net | TD I
 | _g A
 | Avg | Rushing
 | No. | Gain | Loss | Net | TD | Lg | Avg
 |
| 6 | 27 | 0
 | 27 | 0
 | 7 4
 | 4.5 | Ahmad Hardy
 | 5 | 42 | 0 | 42 | 1 | 34 | 8.4
 |
| 2 | 16 | 0
 | 16 | 0
 | 13 8
 | 8.0 | James Jones
 | 3 | 14 | 2 | 12 | 0 | 8 | 4.0
 |
| 2 | 5 | 3
 | 2 | 0
 | 5
 | 1.0 | Aidan Armenta
 | 1 | 3 | 0 | 3 | 0 | 3 | 3.0
 |
| | |
 | |
 |
 | | Hunter Herring
 | 1 | 2 | 0 | 2 | 0 | 2 | 2.0
 |
| C-A-I | Y | 'ds T
 | D | Long
 | Sac
 | ck | Passing
 | C-A-I | Y | 'ds 1 | D | Long | 3 | Sack
 |
| 1-3-0 | | 14 (
 |) | 14
 | 1
 | | Aidan Armenta
 | 4-4-0 | : | 36 | 0 | 18 | | 0
 |
| TAR | No. | Yards
 | YAC | ; TD
 | Lo
 | ng | Receiving
 | TAR | No. | Yards | YA | C | TD | Long
 |
| 1 | 1 | 14
 | 6 | 0
 | 1
 | 4 | Jake Godfrey
 | 1 | 1 | 18 | (|) | 0 | 18
 |
| 2 | 0 | 0
 | 0 | 0
 | (
 |) | Davon Wells
 | 1 | 1 | 16 | 4 | ł | 0 | 16
 |
| | |
 | |
 |
 | | Rylan Green
 | 1 | 1 | 3 | 4 | ł | 0 | 3
 |
| | |
 | |
 |
 | | Nate Sullivan Jr.
 | 1 | 1 | -1 | C |) | 0 | 0
 |
| No. | Yds | Avg
 | Long | ı Inž
 | 20 .
 | тв | Punting
 | No. | Yds | Avg | Lor | ng | In20 | тв
 |
| 1 | 54 | 54.0
 | 54 | 1
 |
 | 0 | Makenzie Ryan
 | 2 | 78 | 39.0 | 40 |) | 0 | 0
 |
| No. | | Yards
 | TI | D
 | Long
 | I | Punt Returns
 | No. | | Yards | | TD | L | ong
 |
| 1 | | 0
 | 0 |
 | 0
 | |
 | | | | | | | -
 |
| No. | | Yards
 | TI | D
 | Long
 | I | Kick Returns
 | No. | | Yards | | TD | L | ong
 |
| UA-A | | Total
 | Sa | acks
 | TF
 | Ľ | Tackles
 | UA-/ | 4 | Total | | Sacks | | TFL
 |
| 0-5 | |
 | |
 |
 | |
 | 0-4 | | 4 | | | | 0.0
 |
| | |
 | |
 |
 | |
 | | | | | | | 0.0
 |
| | |
 | |
 |
 | |
 | | | | | | | 0.0
 |
| 0-2 | |
 | |
 |
 | | Tyrese Hopkins
 | | | | | 0.0 | | 0.0
 |
| | | -
 | |
 | 5.
 | - | .,
 | | | - | | | | V-H
 |
| ~7 | |
 | |
 |
 | |
 | | | | | | |
 |
| | rds
rds
Solution
Solution
Solution
Solution
Solution
Solution
Solution
Solution
Solution
Solution
Solution
Solution
Solution
Solution
Solution
Solution
Solution
Solution
Solution
Solution
Solution
Solution
Solution
Solution
Solution
Solution
Solution
Solution
Solution
Solution
Solution
Solution
Solution
Solution
Solution
Solution
Solution
Solution
Solution
Solution
Solution
Solution
Solution
Solution
Solution
Solution
Solution
Solution
Solution
Solution
Solution
Solution
Solution
Solution
Solution
Solution
Solution
Solution
Solution
Solution
Solution
Solution
Solution
Solution
Solution
Solution
Solution
Solution
Solution
Solution
Solution
Solution
Solution
Solution
Solution
Solution
Solution
Solution
Solution
Solution
Solution
Solution
Solution
Solution
Solution
Solution
Solution
Solution
Solution
Solution
Solution
Solution
Solution
Solution
Solution
Solution
Solution
Solution
Solution
Solution
Solution
Solution
Solution
Solution
Solution
Solution
Solution
Solution
Solution
Solution
Solution
Solution
Solution
Solution
Solution
Solution
Solution
Solution
Solution
Solution
Solution
Solution
Solution
Solution
Solution
Solution
Solution
Solution
Solution
Solution
Solution
Solution
Solution
Solution
Solution
Solution
Solution
Solution
Solution
Solution
Solution
Solution
Solution
Solution
Solution
Solution
Solution
Solution
Solution
Solution
Solution
Solution
Solution
Solution
Solution
Solution
Solution
Solution
Solution
Solution
Solution
Solution
Solution
Solution
Solution
Solution
Solution
Solution
Solution
Solution
Solution
Solution
Solution
Solution
Solution
Solution
Solution
Solution
Solution
Solution
Solution
Solution
Solution
Solution
Solution
Solution
Solution
Solution
Solution
Solution
Solution
Solution
Solution
Solution
Solution
Solution
Solution
Solution
Solution
Solution
Solution
Solution
Solution
Soluti | NYS-YARDS rds rds <td>NYS-YARDS rds rds</td> <td>NYS-YARDS rds rds rds rds ns So SOUTHERNHISS No. Gain Loss No. Cain 2 16 2 16 2 16 1-3-0 14 1-3-0 14 11-3-0 14 11-3-0 14 11 14 11 14 11 14 11 14 11 14 11 0 11 0 11 0 11 0 11 0 11 0 11 0 11 0 11 0 11 0 11 0 11 0 11 0 11 0 11 0 11 0 11<td>NYS-YARDS rds rds rds so ns Ces BOJ BO Qain Los No. Qain 2 16 27 0 2 16 2 13 14 0 13 14 13 14 15 16 16 17 10 11<!--</td--><td>NYS-YARDS rds rds rds ns So So No. Gain Loss Net TD Log A 6 27 0 27 0 13 3 2 16 0 16 0 13 3 2 16 0 14 0 14 1 11-3-0 14 0 14 1 1 12 16 0 14 1 1 13 14 0 14 1 1 12 0 0 0 1 1 1 12 0 0 0 0 0 0 0 11 14 54.0 54 1<</td><td>AVS-YARDS
AVS-YARDS
AVS-YARDS
AVS-YARDS
AVS-YARDS
AVS-YARDS
AVS-YARDS
AVS-YARDS
AVS-YARDS
AVS-YARDS
AVS-YARDS
AVS-YARDS
AVS-YARDS
AVS-YARDS
AVS-YARDS
AVS-YARDS
AVS-YARDS
AVS-YARDS
AVS-YARDS
AVS-YARDS
AVS-YARDS
AVS-YARDS
AVS-YARDS
AVS-YARDS
AVS-YARDS
AVS-YARDS
AVS-YARDS
AVS-YARDS
AVS-YARDS
AVS-YARDS
AVS-YARDS
AVS-YARDS
AVS-YARDS
AVS-YARDS
AVS-YARDS
AVS-YARDS
AVS-YARDS
AVS-YARDS
AVS-YARDS
AVS-YARDS
AVS-YARDS
AVS-YARDS
AVS-YARDS
AVS-YARDS
AVS-YARDS
AVS-YARDS
AVS-YARDS
AVS-YARDS
AVS-YARDS
AVS-YARDS
AVS-YARDS
AVS-YARDS
AVS-YARDS
AVS-YARDS
AVS-YARDS
AVS-YARDS
AVS-YARDS
AVS-YARDS
AVS-YARDS
AVS-YARDS
AVS-YARDS
AVS-YARDS
AVS-YARDS
AVS-YARDS
AVS-YARDS
AVS-YARDS
AVS-YARDS
AVS-YARDS
AVS-YARDS
AVS-YARDS
AVS-YARDS
AVS-YARDS
AVS-YARDS
AVS-YARDS
AVS-YARDS
AVS-YARDS
AVS-YARDS
AVS-YARDS
AVS-YARDS
AVS-YARDS
AVS-YARDS
AVS-YARDS
AVS-YARDS
AVS-YARDS
AVS-YARDS
AVS-YARDS
AVS-YARDS
AVS-YARDS
AVS-YARDS
AVS-YARDS
AVS-YARDS
AVS-YARDS
AVS-YARDS
AVS-YARDS
AVS-YARDS
AVS-YARDS
AVS-YARDS
AVS-YARDS
AVS-YARDS
AVS-YARDS
AVS-YARDS
AVS-YARDS
AVS-YARDS
AVS-YARDS
AVS-YARDS
AVS-YARDS
AVS-YARDS
AVS-YARDS
AVS-YARDS
AVS-YARDS
AVS-YARDS
AVS-YARDS
AVS-YARDS
AVS-YARDS
AVS-YARDS
AVS-YARDS
AVS-YARDS
AVS-YARDS
AVS-YARDS
AVS-YARDS
AVS-YARDS
AVS-YARDS
AVS-YARDS
AVS-YARDS
AVS-YARDS
AVS-YARDS
AVS-YARDS
AVS-YARDS
AVS-YARDS
AVS-YARDS
AVS-YARDS
AVS-YARDS
AVS-YARDS
AVS-YARDS
AVS-YARDS
AVS-YARDS
AVS-YARDS
AVS-YARDS
AVS-YARDS
AVS-YARDS
AVS-YARDS
AVS-YARDS
AVS-YARDS
AVS-YARDS
AVS-YARDS
AVS-YARDS
AVS-YARDS
AVS-YARDS
AVS-YARDS
AVS-YARDS
AVS-YARDS
AVS-YARDS
AVS-YARDS
AVS-YARDS
AVS-YARDS
AVS-YARDS
AVS-YARDS
AVS-YARDS
AVS-YARDS
AVS-YARDS
AVS-YARDS
AVS-YARDS
AVS-YARDS
AVS-YARDS
AVS-YARDS
AVS-YARDS
AVS-YARDS
AVS-YARDS
AVS-YARDS
AVS-YARDS
AVS-YARDS
AVS-YARDS
AVS-YARDS
AVS-YARDS
AVS-YARDS
AVS-YARDS
AVS-YARDS
AVS-YARDS
AVS-YARDS
AVS-YARDS
AVS-YARDS
AVS-YARDS
AVS-YARDS
AVS-YARDS
AVS-YARDS
AVS-YARDS</td><td>Ards
ans
ces
SOUTHERN MISS:
No. Gain Loss Net TD Lg Avg
6 27 0 27 0 7 4.5
2 16 0 16 0 13 8.0
2 5 3 2 0 5 1.0
CA-I Vds TD Long
CA-I Vds TD Long
CA-I Vds TD Long
1 0 14 0 14 1
TAR No. Yards YAC TD Long
1 1 14 6 0 14
TAR No. Yards YAC TD Long
1 3 54 54.0 54 1 0
No. Vards Avg Long In20 TB
1 0 0 0 0
NO. Yards TD Long
NO. Yards TD Long
1 0 0
NO. Yards TD Long
NO. Yards TD Long
1 0
NO. Yards TD Long
1 0
NO. Yards TD Long
NO. Yards TD Long
1 0
NO. Yards TD Long
1 0
NO. Yards TD Long
1 0
NO. Yards TD Long
NO. Yards TD Long
1 0
NO. Yards TD Long
Nate Sullivan Jr.
Punt Returns
Carl Glass Jr.
Carl Fauntroy
Jaylan Ware
Tyrese Hopkins</td><td>3 3 4 10-45 14 1-3-0 13-59 0-0 1-0 0-0 1-10 0-0 rds 0-14 rds 10 rds 12 0 0 1 14 0 1 14 0 1 14 0 1 14 0 1 14 0 1 14 0 14</td><td>3 4 14 10-45 14 14 13-0 14 14 13-0 14 13-0 14 0-0 10-45 13-59 10-6 0-0 10-7 0-0 10-7 0-0 10-8 0-0 10-8 0-0 10-9 0-0 10-10 0-0 10-10 0-0 11-10 0-0 111 10 0-0 101 10 0-0 101 10 0-0 101 10 0-0 101 10 0-0 101 10 0 102 10 10 11 103 10 11 11 104 0 12 10 105 3 2 13 8.0 113 14 1 1 114 1 1 1 114 1<td>3 3 4 4 10-45 14 13-30 1-3-0 14 1-3-0 13-59 0-0 0-0 1-54.0 0-0 1-54.0 0-0 1-10 0-0 1-110 0-0 1-110 0-0 1-110 0-0 1-110 0-0 1-110 0-0 1-110 0-0 1-110 0-0 1-110 0-0 1-110 0-0 1-11 SOUTHERN MISS 1-1 SOUTHERN MISS 1-1 SOUTHERN MISS 1-1 SOUTHERN MISS 1-1 2 16 0 13 2 16 0 13 8.0 1-3-0 14 0 1-4 1-3-1 2 0 0 1-3-2 1 14 1 1-3-3 14 0 14 1 1 1 1</td><td>3 4 10-45 14 1-3-0 14 1-3-0 1-3 vrS-YARDS 0-0 rds 1-10 rds 0-0 rds 1-10 rds 1-11 rds 1-12 rds 1-13 rds 1-13 rds 1-14 rds 1-13 rds 1-14 rds 1-1 rds 1-1</td><td>3 7 4 4 4 10-45 11-44 13-0 44-42 13-0 13-30 13-0 13-30 13-0 13-30 13-0 13-30 13-0 13-30 13-0 13-30 13-0 13-30 13-0 13-0 0-0 0-0 0-0 0-0 0-0 0-0 1-10 1-0 0-0 1-0 1-13-0 1-10 154.0 2-39. 0-0 1-10 1-10 1-10 1013 2-239. 0-10 1-10 1013 2-201 0<00</td> 0 2 16 13-3 3 2 0 2 1 1 3 2 0 2 1 1 1 3 2</td><td>3 7 4 4 14 36 1530 14 1359 1594 000 00 1005 1594 000 00 1000 00 1000 00 1000 00 1000 00 1000 00 1000 00 1000 00 1000 00 1000 00 1000 00 1000 00 1000 00 1000 00 1100 00 000 10 1100 00 0010 00 0010 00 0010 00 1013 10 1010 10 1010 10 1010 10 110 0 1110 10 0 1110 10 0 1110 10 0 </td></td></td> | NYS-YARDS rds rds | NYS-YARDS rds rds rds rds ns So SOUTHERNHISS No. Gain Loss No. Cain 2 16 2 16 2 16 1-3-0 14 1-3-0 14 11-3-0 14 11-3-0 14 11 14 11 14 11 14 11 14 11 14 11 0 11 0 11 0 11 0 11 0 11 0 11 0 11 0 11 0 11 0 11 0 11 0 11 0 11 0 11 0 11 0 11 <td>NYS-YARDS rds rds rds so ns Ces BOJ BO Qain Los No. Qain 2 16 27 0 2 16 2 13 14 0 13 14 13 14 15 16 16 17 10 11<!--</td--><td>NYS-YARDS rds rds rds ns So So No. Gain Loss Net TD Log A 6 27 0 27 0 13 3 2 16 0 16 0 13 3 2 16 0 14 0 14 1 11-3-0 14 0 14 1 1 12 16 0 14 1 1 13 14 0 14 1 1 12 0 0 0 1 1 1 12 0 0 0 0 0 0 0 11 14 54.0 54 1<</td><td>AVS-YARDS
AVS-YARDS
AVS-YARDS
AVS-YARDS
AVS-YARDS
AVS-YARDS
AVS-YARDS
AVS-YARDS
AVS-YARDS
AVS-YARDS
AVS-YARDS
AVS-YARDS
AVS-YARDS
AVS-YARDS
AVS-YARDS
AVS-YARDS
AVS-YARDS
AVS-YARDS
AVS-YARDS
AVS-YARDS
AVS-YARDS
AVS-YARDS
AVS-YARDS
AVS-YARDS
AVS-YARDS
AVS-YARDS
AVS-YARDS
AVS-YARDS
AVS-YARDS
AVS-YARDS
AVS-YARDS
AVS-YARDS
AVS-YARDS
AVS-YARDS
AVS-YARDS
AVS-YARDS
AVS-YARDS
AVS-YARDS
AVS-YARDS
AVS-YARDS
AVS-YARDS
AVS-YARDS
AVS-YARDS
AVS-YARDS
AVS-YARDS
AVS-YARDS
AVS-YARDS
AVS-YARDS
AVS-YARDS
AVS-YARDS
AVS-YARDS
AVS-YARDS
AVS-YARDS
AVS-YARDS
AVS-YARDS
AVS-YARDS
AVS-YARDS
AVS-YARDS
AVS-YARDS
AVS-YARDS
AVS-YARDS
AVS-YARDS
AVS-YARDS
AVS-YARDS
AVS-YARDS
AVS-YARDS
AVS-YARDS
AVS-YARDS
AVS-YARDS
AVS-YARDS
AVS-YARDS
AVS-YARDS
AVS-YARDS
AVS-YARDS
AVS-YARDS
AVS-YARDS
AVS-YARDS
AVS-YARDS
AVS-YARDS
AVS-YARDS
AVS-YARDS
AVS-YARDS
AVS-YARDS
AVS-YARDS
AVS-YARDS
AVS-YARDS
AVS-YARDS
AVS-YARDS
AVS-YARDS
AVS-YARDS
AVS-YARDS
AVS-YARDS
AVS-YARDS
AVS-YARDS
AVS-YARDS
AVS-YARDS
AVS-YARDS
AVS-YARDS
AVS-YARDS
AVS-YARDS
AVS-YARDS
AVS-YARDS
AVS-YARDS
AVS-YARDS
AVS-YARDS
AVS-YARDS
AVS-YARDS
AVS-YARDS
AVS-YARDS
AVS-YARDS
AVS-YARDS
AVS-YARDS
AVS-YARDS
AVS-YARDS
AVS-YARDS
AVS-YARDS
AVS-YARDS
AVS-YARDS
AVS-YARDS
AVS-YARDS
AVS-YARDS
AVS-YARDS
AVS-YARDS
AVS-YARDS
AVS-YARDS
AVS-YARDS
AVS-YARDS
AVS-YARDS
AVS-YARDS
AVS-YARDS
AVS-YARDS
AVS-YARDS
AVS-YARDS
AVS-YARDS
AVS-YARDS
AVS-YARDS
AVS-YARDS
AVS-YARDS
AVS-YARDS
AVS-YARDS
AVS-YARDS
AVS-YARDS
AVS-YARDS
AVS-YARDS
AVS-YARDS
AVS-YARDS
AVS-YARDS
AVS-YARDS
AVS-YARDS
AVS-YARDS
AVS-YARDS
AVS-YARDS
AVS-YARDS
AVS-YARDS
AVS-YARDS
AVS-YARDS
AVS-YARDS
AVS-YARDS
AVS-YARDS
AVS-YARDS
AVS-YARDS
AVS-YARDS
AVS-YARDS
AVS-YARDS
AVS-YARDS
AVS-YARDS
AVS-YARDS
AVS-YARDS
AVS-YARDS
AVS-YARDS
AVS-YARDS
AVS-YARDS
AVS-YARDS
AVS-YARDS
AVS-YARDS
AVS-YARDS
AVS-YARDS
AVS-YARDS
AVS-YARDS
AVS-YARDS
AVS-YARDS
AVS-YARDS
AVS-YARDS
AVS-YARDS
AVS-YARDS
AVS-YARDS</td><td>Ards
ans
ces
SOUTHERN MISS:
No. Gain Loss Net TD Lg Avg
6 27 0 27 0 7 4.5
2 16 0 16 0 13 8.0
2 5 3 2 0 5 1.0
CA-I Vds TD Long
CA-I Vds TD Long
CA-I Vds TD Long
1 0 14 0 14 1
TAR No. Yards YAC TD Long
1 1 14 6 0 14
TAR No. Yards YAC TD Long
1 3 54 54.0 54 1 0
No. Vards Avg Long In20 TB
1 0 0 0 0
NO. Yards TD Long
NO. Yards TD Long
1 0 0
NO. Yards TD Long
NO. Yards TD Long
1 0
NO. Yards TD Long
1 0
NO. Yards TD Long
NO. Yards TD Long
1 0
NO. Yards TD Long
1 0
NO. Yards TD Long
1 0
NO. Yards TD Long
NO. Yards TD Long
1 0
NO. Yards TD Long
Nate Sullivan Jr.
Punt Returns
Carl Glass Jr.
Carl Fauntroy
Jaylan Ware
Tyrese Hopkins</td><td>3 3 4 10-45 14 1-3-0 13-59 0-0 1-0 0-0 1-10 0-0 rds 0-14 rds 10 rds 12 0 0 1 14 0 1 14 0 1 14 0 1 14 0 1 14 0 1 14 0 14</td><td>3 4 14 10-45 14 14 13-0 14 14 13-0 14 13-0 14 0-0 10-45 13-59 10-6 0-0 10-7 0-0 10-7 0-0 10-8 0-0 10-8 0-0 10-9 0-0 10-10 0-0 10-10 0-0 11-10 0-0 111 10 0-0 101 10 0-0 101 10 0-0 101 10 0-0 101 10 0-0 101 10 0 102 10 10 11 103 10 11 11 104 0 12 10 105 3 2 13 8.0 113 14 1 1 114 1 1 1 114 1<td>3 3 4 4 10-45 14 13-30 1-3-0 14 1-3-0 13-59 0-0 0-0 1-54.0 0-0 1-54.0 0-0 1-10 0-0 1-110 0-0 1-110 0-0 1-110 0-0 1-110 0-0 1-110 0-0 1-110 0-0 1-110 0-0 1-110 0-0 1-110 0-0 1-11 SOUTHERN MISS 1-1 SOUTHERN MISS 1-1 SOUTHERN MISS 1-1 SOUTHERN MISS 1-1 2 16 0 13 2 16 0 13 8.0 1-3-0 14 0 1-4 1-3-1 2 0 0 1-3-2 1 14 1 1-3-3 14 0 14 1 1 1 1</td><td>3 4 10-45 14 1-3-0 14 1-3-0 1-3 vrS-YARDS 0-0 rds 1-10 rds 0-0 rds 1-10 rds 1-11 rds 1-12 rds 1-13 rds 1-13 rds 1-14 rds 1-13 rds 1-14 rds 1-1 rds 1-1</td><td>3 7 4 4 4 10-45 11-44 13-0 44-42 13-0 13-30 13-0 13-30 13-0 13-30 13-0 13-30 13-0 13-30 13-0 13-30 13-0 13-30 13-0 13-0 0-0 0-0 0-0 0-0 0-0 0-0 1-10 1-0 0-0 1-0 1-13-0 1-10 154.0 2-39. 0-0 1-10 1-10 1-10 1013 2-239. 0-10 1-10 1013 2-201 0<00</td> 0 2 16 13-3 3 2 0 2 1 1 3 2 0 2 1 1 1 3 2</td><td>3 7 4 4 14 36 1530 14 1359 1594 000 00 1005 1594 000 00 1000 00 1000 00 1000 00 1000 00 1000 00 1000 00 1000 00 1000 00 1000 00 1000 00 1000 00 1000 00 1000 00 1100 00 000 10 1100 00 0010 00 0010 00 0010 00 1013 10 1010 10 1010 10 1010 10 110 0 1110 10 0 1110 10 0 1110 10 0 </td></td> | NYS-YARDS rds rds rds so ns Ces BOJ BO Qain Los No. Qain 2 16 27 0 2 16 2 13 14 0 13 14 13 14 15 16 16 17 10 11 </td <td>NYS-YARDS rds rds rds ns So So No. Gain Loss Net TD Log A 6 27 0 27 0 13 3 2 16 0 16 0 13 3 2 16 0 14 0 14 1 11-3-0 14 0 14 1 1 12 16 0 14 1 1 13 14 0 14 1 1 12 0 0 0 1 1 1 12 0 0 0 0 0 0 0 11 14 54.0 54 1<</td> <td>AVS-YARDS
AVS-YARDS
AVS-YARDS
AVS-YARDS
AVS-YARDS
AVS-YARDS
AVS-YARDS
AVS-YARDS
AVS-YARDS
AVS-YARDS
AVS-YARDS
AVS-YARDS
AVS-YARDS
AVS-YARDS
AVS-YARDS
AVS-YARDS
AVS-YARDS
AVS-YARDS
AVS-YARDS
AVS-YARDS
AVS-YARDS
AVS-YARDS
AVS-YARDS
AVS-YARDS
AVS-YARDS
AVS-YARDS
AVS-YARDS
AVS-YARDS
AVS-YARDS
AVS-YARDS
AVS-YARDS
AVS-YARDS
AVS-YARDS
AVS-YARDS
AVS-YARDS
AVS-YARDS
AVS-YARDS
AVS-YARDS
AVS-YARDS
AVS-YARDS
AVS-YARDS
AVS-YARDS
AVS-YARDS
AVS-YARDS
AVS-YARDS
AVS-YARDS
AVS-YARDS
AVS-YARDS
AVS-YARDS
AVS-YARDS
AVS-YARDS
AVS-YARDS
AVS-YARDS
AVS-YARDS
AVS-YARDS
AVS-YARDS
AVS-YARDS
AVS-YARDS
AVS-YARDS
AVS-YARDS
AVS-YARDS
AVS-YARDS
AVS-YARDS
AVS-YARDS
AVS-YARDS
AVS-YARDS
AVS-YARDS
AVS-YARDS
AVS-YARDS
AVS-YARDS
AVS-YARDS
AVS-YARDS
AVS-YARDS
AVS-YARDS
AVS-YARDS
AVS-YARDS
AVS-YARDS
AVS-YARDS
AVS-YARDS
AVS-YARDS
AVS-YARDS
AVS-YARDS
AVS-YARDS
AVS-YARDS
AVS-YARDS
AVS-YARDS
AVS-YARDS
AVS-YARDS
AVS-YARDS
AVS-YARDS
AVS-YARDS
AVS-YARDS
AVS-YARDS
AVS-YARDS
AVS-YARDS
AVS-YARDS
AVS-YARDS
AVS-YARDS
AVS-YARDS
AVS-YARDS
AVS-YARDS
AVS-YARDS
AVS-YARDS
AVS-YARDS
AVS-YARDS
AVS-YARDS
AVS-YARDS
AVS-YARDS
AVS-YARDS
AVS-YARDS
AVS-YARDS
AVS-YARDS
AVS-YARDS
AVS-YARDS
AVS-YARDS
AVS-YARDS
AVS-YARDS
AVS-YARDS
AVS-YARDS
AVS-YARDS
AVS-YARDS
AVS-YARDS
AVS-YARDS
AVS-YARDS
AVS-YARDS
AVS-YARDS
AVS-YARDS
AVS-YARDS
AVS-YARDS
AVS-YARDS
AVS-YARDS
AVS-YARDS
AVS-YARDS
AVS-YARDS
AVS-YARDS
AVS-YARDS
AVS-YARDS
AVS-YARDS
AVS-YARDS
AVS-YARDS
AVS-YARDS
AVS-YARDS
AVS-YARDS
AVS-YARDS
AVS-YARDS
AVS-YARDS
AVS-YARDS
AVS-YARDS
AVS-YARDS
AVS-YARDS
AVS-YARDS
AVS-YARDS
AVS-YARDS
AVS-YARDS
AVS-YARDS
AVS-YARDS
AVS-YARDS
AVS-YARDS
AVS-YARDS
AVS-YARDS
AVS-YARDS
AVS-YARDS
AVS-YARDS
AVS-YARDS
AVS-YARDS
AVS-YARDS
AVS-YARDS
AVS-YARDS
AVS-YARDS
AVS-YARDS
AVS-YARDS
AVS-YARDS
AVS-YARDS
AVS-YARDS
AVS-YARDS
AVS-YARDS
AVS-YARDS
AVS-YARDS
AVS-YARDS
AVS-YARDS
AVS-YARDS
AVS-YARDS
AVS-YARDS
AVS-YARDS
AVS-YARDS
AVS-YARDS</td> <td>Ards
ans
ces
SOUTHERN MISS:
No. Gain Loss Net TD Lg Avg
6 27 0 27 0 7 4.5
2 16 0 16 0 13 8.0
2 5 3 2 0 5 1.0
CA-I Vds TD Long
CA-I Vds TD Long
CA-I Vds TD Long
1 0 14 0 14 1
TAR No. Yards YAC TD Long
1 1 14 6 0 14
TAR No. Yards YAC TD Long
1 3 54 54.0 54 1 0
No. Vards Avg Long In20 TB
1 0 0 0 0
NO. Yards TD Long
NO. Yards TD Long
1 0 0
NO. Yards TD Long
NO. Yards TD Long
1 0
NO. Yards TD Long
1 0
NO. Yards TD Long
NO. Yards TD Long
1 0
NO. Yards TD Long
1 0
NO. Yards TD Long
1 0
NO. Yards TD Long
NO. Yards TD Long
1 0
NO. Yards TD Long
Nate Sullivan Jr.
Punt Returns
Carl Glass Jr.
Carl Fauntroy
Jaylan Ware
Tyrese Hopkins</td> <td>3 3 4 10-45 14 1-3-0 13-59 0-0 1-0 0-0 1-10 0-0 rds 0-14 rds 10 rds 12 0 0 1 14 0 1 14 0 1 14 0 1 14 0 1 14 0 1 14 0 14</td> <td>3 4 14 10-45 14 14 13-0 14 14 13-0 14 13-0 14 0-0 10-45 13-59 10-6 0-0 10-7 0-0 10-7 0-0 10-8 0-0 10-8 0-0 10-9 0-0 10-10 0-0 10-10 0-0 11-10 0-0 111 10 0-0 101 10 0-0 101 10 0-0 101 10 0-0 101 10 0-0 101 10 0 102 10 10 11 103 10 11 11 104 0 12 10 105 3 2 13 8.0 113 14 1 1 114 1 1 1 114 1<td>3 3 4 4 10-45 14 13-30 1-3-0 14 1-3-0 13-59 0-0 0-0 1-54.0 0-0 1-54.0 0-0 1-10 0-0 1-110 0-0 1-110 0-0 1-110 0-0 1-110 0-0 1-110 0-0 1-110 0-0 1-110 0-0 1-110 0-0 1-110 0-0 1-11 SOUTHERN MISS 1-1 SOUTHERN MISS 1-1 SOUTHERN MISS 1-1 SOUTHERN MISS 1-1 2 16 0 13 2 16 0 13 8.0 1-3-0 14 0 1-4 1-3-1 2 0 0 1-3-2 1 14 1 1-3-3 14 0 14 1 1 1 1</td><td>3 4 10-45 14 1-3-0 14 1-3-0 1-3 vrS-YARDS 0-0 rds 1-10 rds 0-0 rds 1-10 rds 1-11 rds 1-12 rds 1-13 rds 1-13 rds 1-14 rds 1-13 rds 1-14 rds 1-1 rds 1-1</td><td>3 7 4 4 4 10-45 11-44 13-0 44-42 13-0 13-30 13-0 13-30 13-0 13-30 13-0 13-30 13-0 13-30 13-0 13-30 13-0 13-30 13-0 13-0 0-0 0-0 0-0 0-0 0-0 0-0 1-10 1-0 0-0 1-0 1-13-0 1-10 154.0 2-39. 0-0 1-10 1-10 1-10 1013 2-239. 0-10 1-10 1013 2-201 0<00</td> 0 2 16 13-3 3 2 0 2 1 1 3 2 0 2 1 1 1 3 2</td> <td>3 7 4 4 14 36 1530 14 1359 1594 000 00 1005 1594 000 00 1000 00 1000 00 1000 00 1000 00 1000 00 1000 00 1000 00 1000 00 1000 00 1000 00 1000 00 1000 00 1000 00 1100 00 000 10 1100 00 0010 00 0010 00 0010 00 1013 10 1010 10 1010 10 1010 10 110 0 1110 10 0 1110 10 0 1110 10 0 </td> | NYS-YARDS rds rds rds ns So So No. Gain Loss Net TD Log A 6 27 0 27 0 13 3 2 16 0 16 0 13 3 2 16 0 14 0 14 1 11-3-0 14 0 14 1 1 12 16 0 14 1 1 13 14 0 14 1 1 12 0 0 0 1 1 1 12 0 0 0 0 0 0 0 11 14 54.0 54 1< | AVS-YARDS
AVS-YARDS
AVS-YARDS
AVS-YARDS
AVS-YARDS
AVS-YARDS
AVS-YARDS
AVS-YARDS
AVS-YARDS
AVS-YARDS
AVS-YARDS
AVS-YARDS
AVS-YARDS
AVS-YARDS
AVS-YARDS
AVS-YARDS
AVS-YARDS
AVS-YARDS
AVS-YARDS
AVS-YARDS
AVS-YARDS
AVS-YARDS
AVS-YARDS
AVS-YARDS
AVS-YARDS
AVS-YARDS
AVS-YARDS
AVS-YARDS
AVS-YARDS
AVS-YARDS
AVS-YARDS
AVS-YARDS
AVS-YARDS
AVS-YARDS
AVS-YARDS
AVS-YARDS
AVS-YARDS
AVS-YARDS
AVS-YARDS
AVS-YARDS
AVS-YARDS
AVS-YARDS
AVS-YARDS
AVS-YARDS
AVS-YARDS
AVS-YARDS
AVS-YARDS
AVS-YARDS
AVS-YARDS
AVS-YARDS
AVS-YARDS
AVS-YARDS
AVS-YARDS
AVS-YARDS
AVS-YARDS
AVS-YARDS
AVS-YARDS
AVS-YARDS
AVS-YARDS
AVS-YARDS
AVS-YARDS
AVS-YARDS
AVS-YARDS
AVS-YARDS
AVS-YARDS
AVS-YARDS
AVS-YARDS
AVS-YARDS
AVS-YARDS
AVS-YARDS
AVS-YARDS
AVS-YARDS
AVS-YARDS
AVS-YARDS
AVS-YARDS
AVS-YARDS
AVS-YARDS
AVS-YARDS
AVS-YARDS
AVS-YARDS
AVS-YARDS
AVS-YARDS
AVS-YARDS
AVS-YARDS
AVS-YARDS
AVS-YARDS
AVS-YARDS
AVS-YARDS
AVS-YARDS
AVS-YARDS
AVS-YARDS
AVS-YARDS
AVS-YARDS
AVS-YARDS
AVS-YARDS
AVS-YARDS
AVS-YARDS
AVS-YARDS
AVS-YARDS
AVS-YARDS
AVS-YARDS
AVS-YARDS
AVS-YARDS
AVS-YARDS
AVS-YARDS
AVS-YARDS
AVS-YARDS
AVS-YARDS
AVS-YARDS
AVS-YARDS
AVS-YARDS
AVS-YARDS
AVS-YARDS
AVS-YARDS
AVS-YARDS
AVS-YARDS
AVS-YARDS
AVS-YARDS
AVS-YARDS
AVS-YARDS
AVS-YARDS
AVS-YARDS
AVS-YARDS
AVS-YARDS
AVS-YARDS
AVS-YARDS
AVS-YARDS
AVS-YARDS
AVS-YARDS
AVS-YARDS
AVS-YARDS
AVS-YARDS
AVS-YARDS
AVS-YARDS
AVS-YARDS
AVS-YARDS
AVS-YARDS
AVS-YARDS
AVS-YARDS
AVS-YARDS
AVS-YARDS
AVS-YARDS
AVS-YARDS
AVS-YARDS
AVS-YARDS
AVS-YARDS
AVS-YARDS
AVS-YARDS
AVS-YARDS
AVS-YARDS
AVS-YARDS
AVS-YARDS
AVS-YARDS
AVS-YARDS
AVS-YARDS
AVS-YARDS
AVS-YARDS
AVS-YARDS
AVS-YARDS
AVS-YARDS
AVS-YARDS
AVS-YARDS
AVS-YARDS
AVS-YARDS
AVS-YARDS
AVS-YARDS
AVS-YARDS
AVS-YARDS
AVS-YARDS
AVS-YARDS
AVS-YARDS
AVS-YARDS
AVS-YARDS
AVS-YARDS
AVS-YARDS
AVS-YARDS
AVS-YARDS
AVS-YARDS
AVS-YARDS
AVS-YARDS
AVS-YARDS
AVS-YARDS
AVS-YARDS
AVS-YARDS
AVS-YARDS
AVS-YARDS | Ards
ans
ces
SOUTHERN MISS:
No. Gain Loss Net TD Lg Avg
6 27 0 27 0 7 4.5
2 16 0 16 0 13 8.0
2 5 3 2 0 5 1.0
CA-I Vds TD Long
CA-I Vds TD Long
CA-I Vds TD Long
1 0 14 0 14 1
TAR No. Yards YAC TD Long
1 1 14 6 0 14
TAR No. Yards YAC TD Long
1 3 54 54.0 54 1 0
No. Vards Avg Long In20 TB
1 0 0 0 0
NO. Yards TD Long
NO. Yards TD Long
1 0 0
NO. Yards TD Long
NO. Yards TD Long
1 0
NO. Yards TD Long
1 0
NO. Yards TD Long
NO. Yards TD Long
1 0
NO. Yards TD Long
1 0
NO. Yards TD Long
1 0
NO. Yards TD Long
NO. Yards TD Long
1 0
NO. Yards TD Long
Nate Sullivan Jr.
Punt Returns
Carl Glass Jr.
Carl Fauntroy
Jaylan Ware
Tyrese Hopkins | 3 3 4 10-45 14 1-3-0 13-59 0-0 1-0 0-0 1-10 0-0 rds 0-14 rds 10 rds 12 0 0 1 14 0 1 14 0 1 14 0 1 14 0 1 14 0 1 14 0 14 | 3 4 14 10-45 14 14 13-0 14 14 13-0 14 13-0 14 0-0 10-45 13-59 10-6 0-0 10-7 0-0 10-7 0-0 10-8 0-0 10-8 0-0 10-9 0-0 10-10 0-0 10-10 0-0 11-10 0-0 111 10 0-0 101 10 0-0 101 10 0-0 101 10 0-0 101 10 0-0 101 10 0 102 10 10 11 103 10 11 11 104 0 12 10 105 3 2 13 8.0 113 14 1 1 114 1 1 1 114 1 <td>3 3 4 4 10-45 14 13-30 1-3-0 14 1-3-0 13-59 0-0 0-0 1-54.0 0-0 1-54.0 0-0 1-10 0-0 1-110 0-0 1-110 0-0 1-110 0-0 1-110 0-0 1-110 0-0 1-110 0-0 1-110 0-0 1-110 0-0 1-110 0-0 1-11 SOUTHERN MISS 1-1 SOUTHERN MISS 1-1 SOUTHERN MISS 1-1 SOUTHERN MISS 1-1 2 16 0 13 2 16 0 13 8.0 1-3-0 14 0 1-4 1-3-1 2 0 0 1-3-2 1 14 1 1-3-3 14 0 14 1 1 1 1</td> <td>3 4 10-45 14 1-3-0 14 1-3-0 1-3 vrS-YARDS 0-0 rds 1-10 rds 0-0 rds 1-10 rds 1-11 rds 1-12 rds 1-13 rds 1-13 rds 1-14 rds 1-13 rds 1-14 rds 1-1 rds 1-1</td> <td>3 7 4 4 4 10-45 11-44 13-0 44-42 13-0 13-30 13-0 13-30 13-0 13-30 13-0 13-30 13-0 13-30 13-0 13-30 13-0 13-30 13-0 13-0 0-0 0-0 0-0 0-0 0-0 0-0 1-10 1-0 0-0 1-0 1-13-0 1-10 154.0 2-39. 0-0 1-10 1-10 1-10 1013 2-239. 0-10 1-10 1013 2-201 0<00</td> 0 2 16 13-3 3 2 0 2 1 1 3 2 0 2 1 1 1 3 2 | 3 3 4 4 10-45 14 13-30 1-3-0 14 1-3-0 13-59 0-0 0-0 1-54.0 0-0 1-54.0 0-0 1-10 0-0 1-110 0-0 1-110 0-0 1-110 0-0 1-110 0-0 1-110 0-0 1-110 0-0 1-110 0-0 1-110 0-0 1-110 0-0 1-11 SOUTHERN MISS 1-1 SOUTHERN MISS 1-1 SOUTHERN MISS 1-1 SOUTHERN MISS 1-1 2 16 0 13 2 16 0 13 8.0 1-3-0 14 0 1-4 1-3-1 2 0 0 1-3-2 1 14 1 1-3-3 14 0 14 1 1 1 1 | 3 4 10-45 14 1-3-0 14 1-3-0 1-3 vrS-YARDS 0-0 rds 1-10 rds 0-0 rds 1-10 rds 1-11 rds 1-12 rds 1-13 rds 1-13 rds 1-14 rds 1-13 rds 1-14 rds 1-1 rds 1-1 | 3 7 4 4 4 10-45 11-44 13-0 44-42 13-0 13-30 13-0 13-30 13-0 13-30 13-0 13-30 13-0 13-30 13-0 13-30 13-0 13-30 13-0 13-0 0-0 0-0 0-0 0-0 0-0 0-0 1-10 1-0 0-0 1-0 1-13-0 1-10 154.0 2-39. 0-0 1-10 1-10 1-10 1013 2-239. 0-10 1-10 1013 2-201 0<00 | 3 7 4 4 14 36 1530 14 1359 1594 000 00 1005 1594 000 00 1000 00 1000 00 1000 00 1000 00 1000 00 1000 00 1000 00 1000 00 1000 00 1000 00 1000 00 1000 00 1000 00 1100 00 000 10 1100 00 0010 00 0010 00 0010 00 1013 10 1010 10 1010 10 1010 10 110 0 1110 10 0 1110 10 0 1110 10 0 |



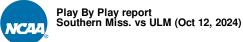


2nd Quarter

			2nd Quarter	
			(15:00) #99 M.Larson kickoff 65 yards to the USM00, Touchback.	
	Sout	hern Mis	s. drive starts at 15:00	
	1-10	USM25	(15:00) No Huddle-Shotgun #5 K.Clay rush left for 12 yards gain to the USM37 (#8 C.Fauntroy), 1ST DOWN.	R5
	1-10	USM37	(14:31) No Huddle-Shotgun #3 E.Crawford pass complete short right to #5 K.Clay caught at USM32, for 16 yards to the	
			ULM47 fumbled by #5 K.Clay at USM45 forced by #8 C.Fauntroy recovered by ULM #12 W.Williams Jr. at ULM47 #12	
			W.Williams Jr. return 10 yards to the USM43 (#3 E.Crawford; #1 T.Mims).	
			2 plays, 28 yards, 00:46	
	шм	drive sta	rts at 14:14	
			(14:10) No Huddle #10 A.Armenta pass incomplete deep left to #12 J.Campbell thrown to USM05 QB hurried by #23	
	1-10	000040	R.Johnson.	
	2 10		(14:10) No Huddle #4 J.Jones rush right for 7 yards gain to the USM36 (#2 M.Caraway, Jr.; #23 R.Johnson).	
				P5
	3-3	0310136	(13:28) No Huddle #10 A.Armenta pass complete short right to #4 J.Jones caught at USM41, for 36 yards to the USM00	гэ
			TOUCHDOWN, clock 13:19, 1ST DOWN.	
I		051003	#99 M.Larson kick attempt good (H: #33 A.Wells, LS: #48 N.Wilson).	
			Southern Miss. 3, ULM 14.	
			3 plays, 43 yards, 00:55	
			(13:19) Timeout.	
	.		(13:19) #99 M.Larson kickoff 65 yards to the USM00, Touchback.	
			s. drive starts at 13:19	
	1-10	USM25	(13:19) No Huddle-Shotgun #3 E.Crawford pass complete short right to #15 R.Jesiolowski caught at USM26, for 4 yards to	
			the USM29 (#8 C.Fauntroy; #27 S.Saywahn).	
	2-6	USM29	(12:42) No Huddle-Shotgun #0 R.Clark rush middle for 22 yards gain to the ULM49 (#8 C.Fauntroy; #12 W.Williams Jr.),	R6
			1ST DOWN.	
	1-10	ULM49	(12:02) No Huddle-Shotgun #0 R.Clark rush middle for 2 yards gain to the ULM47 (#14 J.Ware; #0 T.Shorter).	
	2-8	ULM47	PENALTY USM False Start (#15 R.Jesiolowski) 5 yards from ULM47 to USM48. NO PLAY.	
			(11:06) No Huddle-Shotgun #3 E.Crawford pass incomplete deep middle to #1 T.Mims thrown to ULM30.	
			(11:02) No Huddle-Shotgun #3 E.Crawford rush right for 7 yards gain to the ULM45, out of bounds at ULM45.	
			PENALTY USM Delay Of Game (#30 B.Lofton) 5 yards from ULM45 to ULM50. NO PLAY.	
			(10:13) #30 B.Lofton punt 38 yards to the ULM12 fair catch by #3 D.Wells at ULM12.	
	4-11	ULIVI30	5 plays, 25 vards, 03:12	
	111 M	drivo eta	rts at 10:07	
		unve ste		
	1 10		(10:07) Timeout.	
			(10:07) No Huddle #22 A.Hardy rush right for 1 yard gain to the ULM13 (#12 Q.McNeal).	D.a
	2-9	ULM13	(09:28) No Huddle #22 A.Hardy rush middle for 27 yards gain to the ULM40 (#13 W.James), 1ST DOWN.	R6
			(08:46) No Huddle #10 A.Armenta pass incomplete short middle to #0 T.Griffin thrown to USM50 broken up by #15 J.Sims.	
	2-10	ULM40	(08:42) No Huddle #10 A.Armenta pass complete short left to #3 D.Wells caught at ULM44, for 16 yards to the USM44 (#45	P7
			C.Bryant; #15 J.Sims), 1ST DOWN.	
	1-10	USM44	(08:06) No Huddle #22 A.Hardy rush middle for 1 yard gain to the USM43 (#8 J.Clemons; #96 J.Williams).	
	2-9		(07:19) No Huddle #10 A.Armenta pass incomplete short middle to #80 N.Sullivan Jr. thrown to USM45 QB hurried by #6	
			D.Lawrence.	
	3-9	USM43	(07:15) No Huddle #10 A.Armenta rush middle for 0 yards to the USM43 (#93 C.Moore; #23 R.Johnson).	
	4-9	USM43	(06:40) #47 M.Ryan punt 43 yards to the USM00, Touchback, TURNOVER ON DOWNS.	
	- 0	00101-10	7 plays, 45 yards, 03:36	
	South	hern Mis	s. drive starts at 06:31	
	0000		(06:31) Timeout.	
	1 10	LISMOO	(06:30) No Huddle-Shotgun #24 J.Washington rush middle for 10 yards gain to the USM30 (#1 C.Vigers; #5 B.Pullen), 1ST	R7
	1-10	0310120	DOWN.	117
	1 10	1161120		P8
	1-10	0310130	(05:59) No Huddle-Shotgun #3 E.Crawford pass complete short middle to #8 J.Reid caught at USM40, for 20 yards to the	го
	4 4 4		ÚSM50 (#5 B.Pullen), 1ŠT DOWN.	
		USM50	(05:29) No Huddle-Shotgun #3 E.Crawford pass incomplete deep middle to #8 J.Reid thrown to ULM25.	
			(05:22) No Huddle-Shotgun #24 J.Washington rush right for 6 yards gain to the ULM44 (#1 C.Vigers).	
	3-4		(04:43) No Huddle-Shotgun #24 J.Washington rush left for 3 yards gain to the ULM41 (#27 S.Saywahn).	
	4-1	ULM41	(04:15) No Huddle #3 E.Crawford rush middle for 4 yards gain to the ULM37 (#35 C.Glass Jr.; #0 T.Shorter), 1ST DOWN.	R9
	1-10	ULM37	(03:40) No Huddle #3 E.Crawford pass incomplete short right to #13 D.Jackson thrown to ULM37.	
		ULM37	(03:36) No Huddle #3 E.Crawford rush middle for 3 yards loss to the ULM40 (#18 K.Wells).	
		ULM40	(02:57) No Huddle #3 E.Crawford pass incomplete deep right to #6 J.Butler thrown to ULM05 QB hurried by #14 J.Ware.	
		ULM40	(02:49) #30 B.Lofton punt 40 yards to the ULM00, Touchback, TURNOVER ON DOWNS.	
		00	9 plays, 40 yards, 03:47	
	ULM	drive sta	rts at 02:44	
			(02:43) No Huddle #4 J.Jones rush right for 11 yards gain to the ULM31 (#14 J.Lewis), 1ST DOWN.	R8
			(02:08) No Huddle #10 A.Armenta pass incomplete short right to #4 J.Jones thrown to ULM32.	110
	1-10		(02:03) Timeout by ULM.	
	2 10			
	2-10	ULM31	(02:03) No Huddle #10 A.Armenta pass complete short right to #5 A.Cole caught at ULM36, for 9 yards to the ULM40 (#3	
			E.Sabbatini; #0 B.Toles).	
	. .		(01:58) Timeout.	
	3-1	ULM40	(01:58) No Huddle #17 H.Herring rush middle for 0 yards to the ULM40 (#23 R.Johnson).	
			(01:52) Timeout by USM.	
	4-1	ULM40	(01:51) #47 M.Ryan punt 59 yards to the USM01, TURNOVER ON DOWNS.	
	_	_	4 plays, 20 yards, 01:03	
	Sout	hern Mis	s. drive starts at 01:41	
	1-10	USM01	(01:40) No Huddle #3 E.Crawford rush middle for 9 yards gain to the USM10 (#8 C.Fauntroy; #35 C.Glass Jr.).	
	2-1		(01:09) No Huddle-Shotgun #3 E.Crawford rush left for 5 yards gain to the USM15 (#35 C.Glass Jr.), 1ST DOWN.	R10
	1-10		(00:59) No Huddle-Shotgun #3 E.Crawford pass incomplete deep right to #11 D.Dalton thrown to USM40 QB hurried by #12	

1-10 USM15 (00:59) No Huddle-Shotgun #3 E.Crawford pass incomplete deep right to #11 D.Dalton thrown to USM40 QB hurried by #12 X11 W.Williams Jr. PENALTY ULM Roughing The Passer (#12 W.Williams Jr.) 15 yards from USM15 to USM30, 1ST DOWN.

POWERED BY genius sports



		NO PLAY.	
1-10	USM30	(00:54) No Huddle-Shotgun #3 E.Crawford pass complete deep left to #13 D.Jackson caught at ULM32, for 47 yards to the	P12
		ULM23 (#8 C.Fauntroy; #12 W.Williams Jr.), 1ST DOWN.	
		(00:39) Timeout by ULM.	
1-10	ULM23	(00:39) No Huddle-Shotgun #3 E.Crawford rush middle for 2 yards gain to the ULM21 (#18 K.Wells).	
		(00:35) Timeout by USM.	
2-8	ULM21	(00:35) No Huddle-Shotgun #3 E.Crawford pass complete short left to #0 R.Clark caught at ULM17, for 7 yards to the	
		ULM14, End Of Play.	
3-1	ULM14	(00:12) PENALTY USM False Start 5 yards from ULM14 to ULM19. NO PLAY.	
		(00:11) Timeout by USM.	
3-6	ULM19	(00:11) No Huddle-Shotgun #3 E.Crawford pass incomplete short middle to #8 J.Reid thrown to ULM00.	
4-6	ULM19	(00:06) #41 C.Gibbs field goal attempt from 37 yards GOOD (H: #30 B.Lofton, LS: #39 B.Milliron), clock 00:02.	
		Southern Miss. 6, ULM 14.	

7 plays, 80 yards, 01:39

(00:02) #86 L.Stewart kickoff 32 yards to the ULM33, out of bounds at ULM33. ULM drive starts at 00:02

1-10 ULM38 Kneel down by #10 A.Armenta at ULM36 for loss of 2 yards. 1 plays, -2 yards, 00:02

1st Downs Time Conversions R т Summary Score Poss Ρ Х 3rd 4td Rushing Passing Penalties 5 2 2 2 Southern Miss. 3 7 09:24 1 8 0-4 1-1 12-79 5-10-0-94 4-20 ULM 05:36 0 4 1-3 0-0 8-45 3-7-0-61 1-15





SECOND QUARTER										USM				ULM	Λ	
Score										3				7		
FIRST DOWNS										8				4		
RUSHES-YARDS (NE	ET)									12-79				8-4	5	
PASSING YDS (NET))									94				61		
Passes Cmp-Att-Int										5-10-0				3-7-	0	
TOTAL OFFENSE PL	AYS-YA	RDS								22-173				15-10	06	
Fumble Returns-Yards	6									0-0				1-1()	
Punt Returns-Yards										0-0				0-0	1	
Kickoff Returns-Yards	;									0-0				0-0		
Interception Returns-Y	ards									0-0				0-0	1	
Punts (Number-Avg)										2-39.0				2-51	.0	
Fumbles-Lost										1-1				0-0	1	
Penalties-Yards										4-20				1-1	5	
Possession Time										09:24				05:3	6	
Third-Down Conversio	ns									0 of 4				1 of	3	
Fourth-Down Conversion	ions									1 of 1				0 of	0	
Red-Zone Scores-Cha	inces									1-1				0-0		
	SOL	JTHE	RN MISS	S.							UL	М				
Rushing	No.	Gain	Loss	Net	TD	Lg	Avg		Rushing	No.	Gain	Loss	Net	TD	Lg	Avg
Ethan Crawford	6	27	3	24	0	9	4.0		Ahmad Hardy	3	29	0	29	0	27	9.7
Rodrigues Clark	2	24	0	24	0	22	12.0		James Jones	2	18	0	18	0	11	9.0
Jalen Washington	3	19	0	19	0	10	6.3		Aidan Armenta	1	0	0	0	0	0	0.0
Kenyon Clay	1	12	0	12	0	12	12.0		Hunter Herring	1	0	0	0	0	0	0.0
Passing	C-A	·I	Yds	TD	Lor	ng	Sack	<u> </u>	Passing	C-A-		′ds ˈ	TD	Lon	•	Sack
Ethan Crawford	5-10-	-0	94	0	47	7	0		Aidan Armenta	3-7-0	C	61	1	36		0
Receiving	TAR	No.	Yards	s YA	AC	TD	Long	_	Receiving	TAR	No.	Yards	s Y	AC	TD	Long
Dannis Jackson	2	1	47	ę	9	0	47		James Jones	2	1	36	4	1	1	36
Justyn Reid	3	1	20	1	0	0	20		Davon Wells	1	1	16	1	2	0	16
Kenyon Clay	1	1	16	2	1	0	16		Artis Cole	1	1	9		4	0	9
Rodrigues Clark	1	1	7	3	3	0	7		Javon Campbell	1	0	0		0	0	0
Punting	No.	Yds	Avg	Lor	ng	In20	тв		Punting	No.	Yds	Avg	Lo	ng	In20	ТВ
Bryce Lofton	2	78	39.0	4()	1	1		Makenzie Ryan	2	102	51.0	5	9	1	1
Punt Returns	No.		Yards		TD	L	.ong		Punt Returns	No.		Yards		TD	L	.ong
Kick Returns	No.		Yards		TD	L	.ong		Kick Returns	No.		Yards		TD	L	.ong
Tackles	UA-	A	Total	;	Sacks	3	TFL		Tackles	UA	A	Total		Sacks	\$	TFL

Caleb Moore 0-1
Qtr Time Scoring Play

Ryan Johnson

Brendan Toles

Caleb Bryant

2nd 13:19 ULM - #4 J.Jones 36 yd pass from #10 A.Armenta (#99 M.Larson kick), 3-43, 00:55

0.0

0.0

0.0

0.0

0.0

0.0

0.0

0.0

Carl Fauntroy

Carl Glass Jr.

Billy Pullen

Car'lin Vigers

2-4

1-2

1-1

1-1

6

3

2

2

0.0

0.0

0.0

0.0

0.0

0.0

0.0

0.0 **V-H**

0-7

3-7

3

1

1

1

2nd 00:02 USM - #41 C.Gibbs 37 yd FG, 7-80, 01:39

1-2

0-1

0-1



- A A o rt _

3rd Quarter	
(15:00) #99 M.Larson kickoff 65 yards to the USM00, Touchback. Southern Miss. drive starts at 15:00	
1-10 USM25 (15:00) No Huddle-Shotgun #3 E.Crawford rush left for 4 yards gain to the USM29 (#2 K.Wilson; #6 T.Hopkins). 2-6 USM29 (14:26) No Huddle-Shotgun #0 R.Clark rush right for 4 yards loss to the USM25 (#18 K.Wells).	
3-10 USM25 (13:45) No Huddle-Shotgun #3 E.Crawford rush middle for 8 yards gain to the USM33 (#18 K.Wells; #2 K.Wilson). 4-2 USM33 (13:04) #30 B.Lofton punt 38 yards to the ULM29, TURNOVER ON DOWNS. 3 plays, 8 yards, 02:05	
ULM drive starts at 12:55 1-10 ULM29 (12:55) No Huddle #17 H.Herring pass complete short right to #22 A.Hardy caught at ULM28, for 0 yards to the ULM29 (#6	
D.Lawrence). 2-10 ULM29 (12:15) No Huddle #17 H.Herring pass complete short right to #2 J.Godfrey caught at ULM27, for 2 yards loss to the ULM27 (#6 D.Lawrence).	
	R9
<u>4-8 USM28 (08:55) #99 M.Larson field goal attempt from 47 yards GOOD (H: #33 A.Wells, LS: #48 N.Wilson), clock 08:50.</u>	
Southern Miss. 6, ULM 17.	
7 plays, 43 yards, 04:05 (08:50) Timeout.	
(08:50) #99 M.Larson kickoff 63 yards to the USM02 #20 J.Gray return 19 yards to the USM21 (#12 W.Williams Jr.; #21 L.Harris).	
Southern Miss. drive starts at 08:44 1-10 USM21 (08:43) No Huddle #3 E.Crawford pass incomplete deep left to #13 D.Jackson thrown to USM50 broken up by #2 K.Wilson.	
2-10 USM21 (08:36) No Huddle-Shotgun #5 K.Clay rush right for 8 yards gain to the USM29 (#6 T.Hopkins; #27 S.Saywahn).	
3-2 USM29 PENALTY ULM Delay Of Game (#0 T.Shorter) 5 yards from USM29 to USM34, 1ST DOWN. NO PLAY.	X13
 1-10 USM34 (07:50) No Huddle-Shotgun #5 K.Clay rush left for 1 yard loss to the USM33 (#27 S.Saywahn). 2-11 USM33 (07:18) No Huddle-Shotgun #3 E.Crawford pass incomplete short right to #5 K.Clay thrown to USM28 QB hurried by #6 T.Hopkins. 	
 3-11 USM33 (07:14) No Huddle-Shotgun #3 E.Crawford pass incomplete short left to #11 D.Dalton thrown to USM45. 4-11 USM33 (07:08) #30 B.Lofton punt 34 yards to the ULM33 muffed by #3 D.Wells at ULM33 recovered by ULM #3 D.Wells at ULM37, End Of Play. 	
5 plays, 12 yards, 01:43	
ULM drive starts at 07:01	
(07:01) Timeout. 1-10 ULM37 (07:00) No Huddle-Shotgun #10 A.Armenta pass complete short right to #80 N.Sullivan Jr. caught at USM50, for 16 yards to the USM47 (#16 B.Myers) PENALTY ULM Pass Interference (#5 A.Cole) 15 yards from ULM37 to ULM22. NO PLAY.	
 1-25 ULM22 (06:46) No Huddle-Shotgun #4 J.Jones rush middle for 1 yard gain to the ULM23 (#12 Q.McNeal). 2-24 ULM23 (06:04) No Huddle-Shotgun #10 A.Armenta pass intercepted by #12 Q.McNeal at ULM33, End Of Play PENALTY USM Pass Interference (#12 Q.McNeal) 12 yards from ULM23 to ULM35, 1ST DOWN. NO PLAY. 	X10
1 plays, -2 yards, 01:02	
ULM drive starts at 05:59 1-10 ULM35 (05:10) No Huddle-Shotgun #4 J.Jones rush middle for 2 yards gain to the ULM37 (#8 J.Clemons).	
2-8 ULM37 (04:57) No Huddle-Shotgun #10 A.Armenta rush right for 2 yards gain to the ULM39 (#17 T.Pinkney). (04:23) Timeout by USM.	
ÙSM29, out of bounds at USM29, 1ST DOWN.	P11
 1-10 USM29 (03:49) No Huddle-Shotgun #4 J.Jones rush left for 1 yard loss to the USM30 (#16 B.Myers). 2-11 USM30 (03:05) No Huddle-Shotgun #10 A.Armenta pass incomplete deep right to #0 T.Griffin thrown to USM01 broken up by #0 B.Toles. 	
 3-11 USM30 (02:59) No Huddle-Shotgun #18 T.Curry rush middle for 7 yards gain to the USM23 (#5 J.Jones). 4-4 USM23 (02:19) #99 M.Larson field goal attempt from 41 yards NO GOOD blocked by #51 D.Roland (H: #33 A.Wells, LS: #48 	
N.Wilson), clock 02:08 recovered by USM #16 B.Myers at USM31 #16 B.Myers return 69 yards to the ULM00 TOUCHDOWN, clock 02:08. ULM03 #1 T.Mims pass attempt Successful.	
Southern Miss. 14, ULM 17.	
7 plays, 42 yards, 03:51	i
(02:07) #86 L.Stewart kickoff 63 yards to the ULM02 fair catch by #3 D.Wells at ULM02.	
ULM drive starts at 02:07 1-10 ULM25 (02:06) No Huddle-Shotgun #10 A.Armenta pass complete short right to #22 A.Hardy caught at ULM25, for 53 yards to the USM22 (#0 B.Toles), 1ST DOWN.	P12
 1-10 USM22 (01:18) No Huddle-Shotgun #22 A.Hardy rush right for 5 yards gain to the USM17 (#15 J.Sims; #3 E.Sabbatini). 2-5 USM17 (00:36) No Huddle-Shotgun #10 A.Armenta rush right for 0 yards to the USM17, out of bounds at USM17. 	
Time 1st Downs Conversions	e.

P 0 2 Poss **X** 1 Rushing Summary Score R Т 3rd 4td Passing Penalties Southern Miss. ULM 0 1 1 4 0-2 2-4 8 03:54 0-0 5-15 0-3-0-0 1-12 3 11:06 0-0 11-61 4-5-0-83 2-20





8-3

THIRD QUARTER									USM				ULM		
Score									8				3		
FIRST DOWNS									1				4		
RUSHES-YARDS (NE	T)								5-15				11-61	l	
PASSING YDS (NET))								0				83		
Passes Cmp-Att-Int									0-3-0				4-5-0)	
TOTAL OFFENSE PL	AYS-YAR	DS							8-15				16-14	4	
Fumble Returns-Yards	6								0-0				0-0		
Punt Returns-Yards									0-0				1-4		
Kickoff Returns-Yards	i								1-19				0-0		
Interception Returns-Y	'ards								0-0				0-0		
Punts (Number-Avg)									2-36.0				0-0.0)	
Fumbles-Lost									0-0				1-0		
Penalties-Yards									1-12				2-20		
Possession Time									03:54				11:06	6	
Third-Down Conversion	ns								0 of 2				2 of 4	1	
Fourth-Down Convers	ions								0 of 0				0 of ()	
Red-Zone Scores-Cha	inces								0-0				1-1		
	SOU	THER	N MISS							ULI	M				
Rushing	No.	Gain	Loss	Net	TD	Lg	Avg	Rushing	No.	Gain	Loss	Net	TD	Lg	Avg
Ethan Crawford	2	12	0	12	0	8	6.0	Aidan Armenta	4	45	0	45	0	43	11.2
Kenyon Clay	2	8	1	7	0	8	3.5	Taven Curry	1	7	0	7	0	7	7.0
Rodrigues Clark	1	0	4	-4	0	0	-4.0	Ahmad Hardy	2	6	0	6	0	5	3.0
								James Jones	3	3	1	2	0	2	0.7
Passing	C-A-I	Y	ds T	D	Lon	g	Sack	Passing	C-A-I	Y	ds T	ГD	Long	J	Sack
Ethan Crawford	0-3-0		0 ()	0		0	Aidan Armenta	2-3-0	8	35	0	53		0
								Hunter Herring	2-2-0		-2	0	0		0
Receiving	TAR	No.	Yards	YA	AC	TD	Long	Receiving	TAR	No.	Yards	Y/	AC	TD	Long
Dannis Jackson	1	0	0	()	0	0	Ahmad Hardy	2	2	53	5	4	0	53
Kenyon Clay	1	0	0	()	0	0	Jake Godfrey	2	2	30	1	0	0	32
Davis Dalton	1	0	0	C)	0	0	Tyler Griffin	1	0	0	(C	0	0
Punting	No.	Yds	Avg	Lor	ng	In20	ТВ	Punting	No.	Yds	Avg	Lo	ng	In20	тв
Bryce Lofton	2	72	36.0	38	3	0	0				-		-		
Punt Returns	No.		Yards		TD	L	ong	Punt Returns	No.		Yards		TD	L	.ong
							•	Davon Wells	1		4		0		4
Kick Returns	No.		Yards		TD	L	ong	Kick Returns	No.		Yards		TD	L	.ong
JQ Gray	1		19		0		19								
Tackles	UA-A		Total		Sacks		TFL	Tackles	UA-/	4	Total		Sacks		TFL
Braxton Myers	2-0		2		0.0		1.0	Kevontay Wells	1-1		2		0.0		1.0
Dylan Lawrence	2-0		2		0.0		1.0	Korian Wilson	0-2		2		0.0		0.0
Tre' Pinkney	2-0		2		0.0		0.0	Stephen Saywahn	1-1		2		0.0		1.0
Brendan Toles	1-0		1		0.0		0.0	Tyrese Hopkins	0-2		2		0.0		0.0
															0.0

3rd 02:08 USM - #16 B.Myers 69 yd blocked field goal return (#1 T.Mims pass from #3 E.Crawford), 03:51



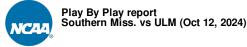


		4th Quarter	
3-5		PENALTY USM Offside (#23 R.Johnson) 5 yards from USM17 to USM12, 1ST DOWN. NO PLAY.	X13
1-10 2-9	USM12	(15:00) No Huddle-Shotgun #22 A.Hardy rush middle for 1 yard gain to the USM11 (#5 J.Jones; #51 D.Roland). (14:18) No Huddle-Shotgun #10 A.Armenta pass incomplete short right to #0 T.Griffin thrown to USM00.	
3-9	USM11	PENALTY USM Offside (#8 J.Clemons) 5 yards from USM11 to USM06. NO PLAY.	
3-4	USM06	(14:12) No Huddle-Shotgun #10 A.Armenta pass complete short middle to #88 J.Nixon caught at USM00, for 6 yards to the	P14
	USM03	USM00 TOUCHDOWN, clock 14:09, 1ST DOWN. #99 M.Larson kick attempt good (H: #33 A.Wells, LS: #48 N.Wilson).	
	001100	Southern Miss. 14, ULM 24.	
		6 plays, 75 yards, 02:58	
Sout	hern Mis	(14:09) Timeout. (14:09) #99 M.Larson kickoff 61 yards to the USM04 #20 J.Gray return 7 yards to the USM11 (#9 A.Mack) PENALTY USM Personal Foul 5 yards from USM11 to USM06. s. drive starts at 14:04	
1 10		(14:04) Timeout.	
2-10 3-3	USM06 USM13	 (14:03) No Huddle-Shotgun #3 E.Crawford pass incomplete short left to #9 L.Simmons thrown to USM19. (13:58) No Huddle-Shotgun #3 E.Crawford rush middle for 7 yards gain to the USM13 (#7 D.Knudsen). (13:19) No Huddle-Shotgun #3 E.Crawford sacked for loss of 5 yards to the USM08 (#18 K.Wells, #14 J.Ware). (12:29) #30 B.L often put 41 words to the USM0 foir acted by #20 B.Molla et USM08. 	
4-8	0310100	(12:38) #30 B.Lofton punt 41 yards to the USM49 fair catch by #3 D.Wells at USM49. <i>3 plays, 2 yards, 01:32</i>	
		irts at 12:32 (10:00) No. Huddle, Chetrup #4, Hance much middle for Cuerde gein to the HSM42 (#C.D.Leumence)	
2-4	USM43	(12:32) No Huddle-Shotgun #4 J.Jones rush middle for 6 yards gain to the USM43 (#6 D.Lawrence). (11:51) No Huddle-Shotgun #4 J.Jones rush middle for 1 yard gain to the USM42 (#14 J.Lewis).	D.(-
3-3	USM42	(11:07) No Huddle-Shotgun #17 H.Herring rush middle for 22 yards gain to the USM20 (#5 J.Jones; #0 B.Toles), 1ST DOWN.	R15
1-10 2-3	USM20	(10:18) No Huddle-Shotgun #22 A.Hardy rush left for 7 yards gain to the USM13 (#5 J.Jones). PENALTY USM UNR: Unnecessary Roughness (#33 A.Sledge) 7 yards from USM13 to USM06, 1ST DOWN. NO PLAY.	X16
	USM06	(09:52) No Huddle-Shotgun #22 A.Hardy rush middle for 2 yards gain to the USM04 (#3 E.Sabbatini; #17 T.Pinkney).	710
	USM04	(09:09) No Huddle-Shotgun #10 A.Armenta rush right for 4 yards gain to the USM00 TOUCHDOWN, clock 09:04.	
	051003	#99 M.Larson kick attempt good (H: #33 A.Wells, LS: #48 N.Wilson). Southern Miss. 14, ULM 31.	
		6 plays, 49 yards, 03:28	
Sout	hern Mis	(09:04) #99 M.Larson kickoff 55 yards to the USM10, out of bounds at USM10. s. drive starts at 09:04	
		(09:04) No Huddle-Shotgun #3 E.Crawford pass complete short right to #1 T.Mims caught at USM44, for 11 yards to the USM46 (#27 S.Saywahn), 1ST DOWN.	P14
1-10 2-7	USM46 USM49	 (08:42) No Huddle-Shotgun #3 E.Crawford rush middle for 3 yards gain to the USM49 (#0 T.Shorter). (08:08) No Huddle-Shotgun #3 E.Crawford pass incomplete deep left to #11 D.Dalton thrown to ULM30 QB hurried by #6 T.Hopkins. 	
3-7 4-5		(08:04) No Huddle-Shotgun #3 E.Crawford rush middle for 2 yards gain to the ULM49 (#6 T.Hopkins). (07:23) No Huddle-Shotgun #3 E.Crawford pass incomplete deep right to #1 T.Mims thrown to ULM23 QB hurried by #0 T.Shorter, TURNOVER ON DOWNS.	
	drive et	5 plays, 16 yards, 01:46	
	arive sta	urts at 07:18 (07:18) Timeout.	
		(07:18) No Huddle-Shotgun #18 T.Curry rush middle for 4 yards gain to the USM47 (#36 B.Lewis; #15 J.Sims). (06:33) No Huddle-Shotgun #18 T.Curry rush left for 7 yards gain to the USM40, End Of Play PENALTY ULM Holding (#75 Q.McBroom) 10 yards from USM47 to ULM43. NO PLAY.	
2-16 3-9	ULM43 USM50	(06:03) No Huddle-Shotgun #18 T.Curry rush left for 7 yards gain to the ULM50 (#2 M.Caraway, Jr.). (05:16) No Huddle-Shotgun #10 A.Armenta pass incomplete short left to #1 A.McGruder thrown to USM34 broken up by	
4-9	LIGMED	#16 B.Myers. (05:10) #47 M.Ryan punt 50 yards to the USM00, Touchback, TURNOVER ON DOWNS.	
4-9	0310130	3 plays, 1 yards, 02:17	
		s. drive starts at 05:01	
		(05:01) No Huddle-Shotgun #3 E.Crawford pass incomplete short middle to #1 T.Mims thrown to USM22. (04:57) No Huddle-Shotgun #3 E.Crawford rush left for 5 yards gain to the USM25, out of bounds at USM25.	
3-5	USM25	PENALTY USM False Start (#55 K.Pollard) 5 yards from ÚSM25 to USM20. NO PLAY.	
		(04:08) No Huddle-Shotgun #0 R.Clark rush middle for 1 yard loss to the USM19 (#5 B.Pullen; #90 J.Hamlin). (03:50) No Huddle-Shotgun #3 E.Crawford pass intercepted by #12 W.Williams Jr. at USM45 QB hurried by #0 T.Shorter and #90 J.Hamlin #12 W.Williams Jr. return 11 yards to the USM34, End Of Play.	
I II M	drive et	4 plays, -1 yards, 01:23	
		(03:36) No Huddle-Shotgun #22 A.Hardy rush left for 3 yards gain to the USM31 (#15 J.Sims).	
2-7	USM31	(02:50) Timeout by ULM. (02:50) No Huddle-Shotgun #22 A.Hardy rush middle for 31 yards gain to the USM00 TOUCHDOWN, clock 02:43, 1ST DOWN.	R17
	<u>USM03</u>	#43 L.Stagg kick attempt good (H: #33 A.Wells, LS: #48 N.Wilson).	
		Southern Miss. 14, ULM 38.	
		<i>2 plays, 34 yards, 00:55</i> (02:43) #99 M.Larson kickoff 64 yards to the USM01 #20 J.Gray return 21 yards to the USM22 (#9 A.Mack).	
		s. drive starts at 02:38	_
1-10	USM22	(02:38) No Huddle-Shotgun #3 E.Crawford rush right for 11 yards gain to the USM33 (#92 J.Smith), 1ST DOWN.	R15

 1-10
 USM22 (02:38) No Huddle-Shotgun #3 E.Crawford rush right for 11 yards gain to the USM33 (#92 J.Smith), 1ST DOWN.
 R15

 1-10
 USM33 (02:03) No Huddle-Shotgun #3 E.Crawford pass incomplete short middle to #1 T.Mims thrown to USM35.
 (01:58) Timeout.





2-10 3-4		(01:58) No Huddle-Shotgun #5 K.Clay rush middle for 6 yards gain to the USM39 (#29 L.Sims). (01:25) No Huddle-Shotgun #3 E.Crawford pass incomplete deep middle to #9 L.Simmons thrown to ULM40 broken up by #15 K.Robinson.	
4-4	USM39	(01:19) No Huddle-Shotgun #3 E.Crawford pass complete short left to #9 L.Simmons caught at USM39, for 11 yards to the USM50 (#21 L.Harris), 1ST DOWN.	P16
1-10	ULM50	(01:09) No Huddle-Shotgun #3 E.Crawford pass complete deep right to #9 L.Simmons caught at ULM16, for 35 yards to the ULM15 (#20 J.Ester), out of bounds, 1ST DOWN.	P17
1-10	ULM15	(01:01) No Huddle-Shotgun #3 E.Crawford rush left for 9 yards gain to the ULM06 (#38 M.Gray).	
2-1	ULM06	(00:36) No Huddle-Shotgun #5 K.Clay rush middle for 5 yards gain to the ULM01 (#21 L.Harris; #7 D.Knudsen), 1ST DOWN.	R18
1-G	ULM01	(00:24) No Huddle-Shotgun #5 K.Clay rush middle for 1 yard gain to the ULM00 TOUCHDOWN, clock 00:22.	
	ULM03	#41 C.Gibbs kick attempt failed (blocked by #90 J.Hamlin) (H: #30 B.Lofton, LS: #39 B.Milliron) PENALTY ULM Illegal	
		Formation 2 yards from ULM03 to ULM01. NO PLAY.	
	ULM01	#41 C.Gibbs kick attempt good (H: #30 B.Lofton, LS: #39 B.Milliron).	
		Southern Miss. 21, UI M 38	

(00:22) #98 A.Stein onside kickoff 13 yards to the USM48, End Of Play. ULM drive starts at 00:22

1-10 USM48 (00:20) No Huddle-Shotgun #24 C.Smith rush right for 4 yards gain to the USM44 (#3 E.Sabbatini; #51 D.Roland). 1 plays, 4 yards, 00:22

		Time		1st D	owns		Conve	ersions			
Summary	Score	Poss	R	Р	Х	т	3rd	4td	Rushing	Passing	Penalties
Southern Miss.	7	07:07	2	3	0	5	0-4	1-3	11-43	3-10-1-57	5-27
ULM	21	07:53	2	1	2	5	2-3	0-0	12-92	1-3-0-6	2-12





								USM				ULN	1				
Score								7				21					
FIRST DOWNS								5					5				
RUSHES-YARDS (NE	T)							11-43					12-92				
PASSING YDS (NET)								57				6					
Passes Cmp-Att-Int								3-10-1				1-3-0)				
TOTAL OFFENSE PL	AYS-YA	RDS						21-100				15-98	8				
Fumble Returns-Yards	;							0-0				0-0					
Punt Returns-Yards								0-0				0-0					
Kickoff Returns-Yards								2-28				0-0					
Interception Returns-Y	ards							0-0				1-11					
Punts (Number-Avg)								1-41.0				1-50.	0				
Fumbles-Lost								0-0				0-0					
Penalties-Yards								5-27				2-12	2				
Possession Time								07:07				07:53	3				
Third-Down Conversion	ns							0 of 4				2 of 3	3				
Fourth-Down Conversion	ons							1 of 3				0 of (0				
Red-Zone Scores-Cha	nces							1-1				1-1					
	SOL	JTHEF	RN MISS	i.					UL	М							
Rushing	No.	Gain	Loss	Net	TD Lg	Avg	Rushing	No.	Gain	Loss	Net	TD	Lg	Avg			
Ethan Crawford	7	37	5	32	0 11	4.6	Ahmad Hardy	5	44	0	44	1	31	8.8			
Kenyon Clay	3	12	0	12	1 6	4.0	Hunter Herring	1	22	0	22	0	22	22.0			
Rodrigues Clark	1	0	1	-1	0 0	-1.0	Taven Curry	2	11	0	11	0	7	5.5			
-							James Jones	2	7	0	7	0	6	3.5			
Passing	C-A-	C-A-I Yds		TD Long		Sack	Passing	C-A-I Y		/ds TD Lo		Long	ong Sack				
Ethan Crawford	3-10-	1	57	0	35	1	Aidan Armenta	1-3-0		6	1	6		0			
Receiving	TAR	No.	Yards	YAC	C TD	Long	Receiving	TAR	No.	Yards	YA	C	TD	Long			
Larry Simmons	4		46	12	0	35	Julian Nixon	1 1		6	C	0		6			
Tiaquelin Mims				-	0		Tyler Criffin	1 0		0		0 0		0			
	4	1	11	2	0	11	Tyler Griffin	1	0	0	U	,	-				
Davis Dalton	4	0	11 0	2 0	0	0	Amir McGruder	1	0	0	0		0	0			
•					-				-	-				0			
Davis Dalton Justyn Reid Punting	1 1 No.	0 0 Yds	0 0 Avg	0 0 Long	0 0 1 1n20	0 0 TB	Amir McGruder Punting	1 No.	0 Yds	0 Avg	C Lor) Ig	0 In20	0 TB			
Davis Dalton Justyn Reid	1 1	0 0	0	0	0	0 0	Amir McGruder	1	0	0	C) Ig	0				
Davis Dalton Justyn Reid Punting	1 1 No.	0 0 Yds	0 0 Avg	0 0 Long	0 0 g In20 0	0 0 TB	Amir McGruder Punting	1 No.	0 Yds	0 Avg	0 Lor 50) Ig	0 In20 0	ТВ			
Davis Dalton Justyn Reid Punting Bryce Lofton	1 1 No. 1	0 0 Yds	0 0 Avg 41.0	0 0 Long 41	0 0 g In20 0 D I	0 0 TB 0	Amir McGruder Punting Makenzie Ryan	1 No. 1	0 Yds	0 Avg 50.0	0 Lor 50) 1 g)	0 In20 0	TB			
Davis Dalton Justyn Reid Punting Bryce Lofton Punt Returns	1 1 No. 1 No.	0 0 Yds	0 0 Avg 41.0 Yards	0 0 Long 41	0 0 j In20 0 D I	0 0 TB 0 -ong	Amir McGruder Punting Makenzie Ryan Punt Returns	1 No. 1 No.	0 Yds	0 Avg 50.0 Yards	0 Lor 50) ng) TD	0 In20 0	TB 1 ong			
Davis Dalton Justyn Reid Punting Bryce Lofton Punt Returns Kick Returns	1 1 No. 1 No. No.	0 0 Yds 41	0 0 Avg 41.0 Yards Yards	0 0 Long 41 Ti 0 Si	0 0 g In20 0 D I D I acks	0 0 TB 0 -ong	Amir McGruder Punting Makenzie Ryan Punt Returns	1 No. 1 No.	0 Yds 50	0 Avg 50.0 Yards	0 Lon 50)) TD TD Sacks	0 In20 0 Lo	TB 1 ong			
Davis Dalton Justyn Reid Punting Bryce Lofton Punt Returns Kick Returns JQ Gray Tackles	1 1 No. 1 No. 2	0 0 Yds 41	0 0 4vg 41.0 Yards 28	0 0 Long 41 Ti 0 Si	0 0 g In20 0 D I D I	0 0 TB 0 .ong 21	Amir McGruder Punting Makenzie Ryan Punt Returns Kick Returns Tackles Andre Mack	1 No. 1 No. No.	0 Yds 50	0 Avg 50.0 Yards Yards	0 Lon 50	ng) TD TD	0 In20 0 Lo	TB 1 ong ong			
Davis Dalton Justyn Reid Punting Bryce Lofton Punt Returns Kick Returns JQ Gray Tackles Jay Jones Demeco Roland	1 1 No. 1 No. 2 UA-2 1-2 0-2	0 0 Yds 41	0 0 Avg 41.0 Yards 28 Total	0 0 41 TI C Sa	0 0 j in20 0 D i 0 0 acks 0.0	0 0 TB 0 .ong 21 TFL 0.0 0.0	Amir McGruder Punting Makenzie Ryan Punt Returns Kick Returns Tackles Andre Mack Daniel Knudsen	1 No. No. No. UA-J 2-0 1-1	0 Yds 50	0 Avg 50.0 Yards Yards 7atal 2 2	0 Lon 50) TD TD Sacks 0.0 0.0	0 In20 0 Lo	TB 1 ong ong TFL 0.0 0.0			
Davis Dalton Justyn Reid Punting Bryce Lofton Punt Returns Kick Returns JQ Gray Tackles Jay Jones Demeco Roland Elijah Sabbatini	1 1 No. 1 No. 2 UA-J 1-2 0-2 0-2 0-2	0 0 Yds 41	0 0 Avg 41.0 Yards 28 28 Total 3	0 0 41 TI 0 Si	0 0 j In20 0 D I 0 acks 0.0 0.0	0 0 TB 0 .ong 21 TFL 0.0 0.0 0.0	Amir McGruder Punting Makenzie Ryan Punt Returns Kick Returns Tackles Andre Mack Daniel Knudsen Lynard Harris	1 No. No. No. UA-J 2-0 1-1 1-1	0 Yds 50	0 Avg 50.0 Yards Yards Total 2	0 Lon 50	ng TD TD Sacks 0.0 0.0 0.0	0 In20 0 Lo	TB 1 ong ong TFL 0.0 0.0 0.0			
Davis Dalton Justyn Reid Punting Bryce Lofton Punt Returns Kick Returns JQ Gray Tackles Jay Jones	1 1 No. 1 No. 2 UA-2 1-2 0-2	0 0 Yds 41	0 0 Avg 41.0 Yards 28 28 Total 3 2	0 0 41 TI 0 Si	0 0 j in20 0 D i 0 0 acks 0.0	0 0 TB 0 .ong 21 TFL 0.0 0.0	Amir McGruder Punting Makenzie Ryan Punt Returns Kick Returns Tackles Andre Mack Daniel Knudsen	1 No. No. No. UA-J 2-0 1-1	0 Yds 50	0 Avg 50.0 Yards Yards 7atal 2 2	0 Lon 50) TD TD Sacks 0.0 0.0	0 In20 0 Lo	TB 1 ong ong TFL 0.0 0.0			
Davis Dalton Justyn Reid Punting Bryce Lofton Punt Returns Kick Returns JQ Gray Tackles Jay Jones Demeco Roland Elijah Sabbatini	1 1 No. 1 No. 2 UA-J 1-2 0-2 0-2 1-1	0 0 Yds 41	0 0 Avg 41.0 Yards 28 Yards 28 Total 3 2 2 2	0 0 41 TI 0 Si	0 0 j In20 0 D I 0 acks 0.0 0.0	0 0 TB 0 .ong 21 TFL 0.0 0.0 0.0	Amir McGruder Punting Makenzie Ryan Punt Returns Kick Returns Tackles Andre Mack Daniel Knudsen Lynard Harris	1 No. No. No. UA-J 2-0 1-1 1-1	0 Yds 50	0 Avg 50.0 Yards Yards Total 2 2 2 2	0 Lon 50	ng TD TD Sacks 0.0 0.0 0.0	0 In20 0 Lo	TB 1 ong ong TFL 0.0 0.0 0.0			
Davis Dalton Justyn Reid Punting Bryce Lofton Punt Returns Kick Returns JQ Gray Tackles Jay Jones Demeco Roland Elijah Sabbatini Ja'Len Sims Qtr Time Scoring F	1 1 No. 1 No. 2 UA-J 1-2 0-2 0-2 1-1 Play	0 0 Yds 41	0 0 Avg 41.0 Yards 28 Total 3 2 2 2 2 2 2	0 0 41 TI C Sa	0 0 0 0 0 0 0 0 0 0 0 0 0 0 0 0 0 0 0	0 0 TB 0 2009 21 TFL 0.0 0.0 0.0 0.0	Amir McGruder Punting Makenzie Ryan Punt Returns Kick Returns Tackles Andre Mack Daniel Knudsen Lynard Harris	1 No. No. No. UA-J 2-0 1-1 1-1	0 Yds 50	0 Avg 50.0 Yards Yards Total 2 2 2 2	0 Lon 50	ng TD TD Sacks 0.0 0.0 0.0	0 In20 0 Lo	TB 1 ong ong TFL 0.0 0.0 0.0 0.5			
Davis Dalton Justyn Reid Punting Bryce Lofton Punt Returns Kick Returns JQ Gray Tackles Jay Jones Demeco Roland Elijah Sabbatini Ja'Len Sims Qtr Time Scoring F	1 No. 1 No. 2 UA- 1-2 0-2 0-2 0-2 1-1 Play 8 J.Nixon	0 Yds 41 A 6 yd p	0 0 Avg 41.0 Yards 28 Total 3 2 2 2 2 2 2 2	0 Long 41 TI CC Sa #10 A.A	0 0 j in20 0 D i 0 0 0 0 0 0 0 0 0 0 0 0 0 0 0 0 0 0 0	0 0 TB 0 -ong 21 TFL 0.0 0.0 0.0 0.0 9 M.Larson	Amir McGruder Punting Makenzie Ryan Punt Returns Kick Returns Tackles Andre Mack Daniel Knudsen Lynard Harris Billy Pullen n kick), 6-75, 02:58	1 No. No. No. UA-J 2-0 1-1 1-1	0 Yds 50	0 Avg 50.0 Yards Yards Total 2 2 2 2	0 Lon 50	ng TD TD Sacks 0.0 0.0 0.0	0 In20 0 Lo	TB 1 ong ong TFL 0.0 0.0 0.0 0.5 V-H			
Davis Dalton Justyn Reid Punting Punt Bryce Lofton Punt Returns Punt March Returns Jag Jones Jag Jones Demeco Roland Elijah Sabbatini Ja'Len Sims Otr Time Scoring F 4th 14:09 ULM - #888	1 1 No. 1 No. 2 UA-J 1-2 0-2 0-2 0-2 1-1 Play 3 J.Nixon 0 A.Armen	0 Yds 41 A 6 yd p nta 4 y	0 0 Avg 41.0 Yards 28 Total 3 2 2 2 2 2 2 2 2 3 (1) (1) (1) (1) (1) (1) (1) (1) (1) (1)	0 Long 41 TI 0 S 41 TI 0 0 S 0 0 0 0 0 0 0 0 0 0 0 0 0	0 0 j In20 0 D I 0 0 0 0 0.0 0.0 0.0 0.0 0.0 0.0 0.0 0.	0 0 TB 0 -ong 21 TFL 0.0 0.0 0.0 0.0 9 M.Larson 6-49, 03:28	Amir McGruder Punting Makenzie Ryan Punt Returns Kick Returns Tackles Andre Mack Daniel Knudsen Lynard Harris Billy Pullen n kick), 6-75, 02:58	1 No. No. No. UA-J 2-0 1-1 1-1	0 Yds 50	0 Avg 50.0 Yards Yards Total 2 2 2 2	0 Lon 50	ng TD TD Sacks 0.0 0.0 0.0	0 In20 0 Lo	TB 1 ong ong TFL 0.0 0.0 0.0 0.0 0.5 V-H 0-7			

